SULLIVAN



ALGEBRA & TRIGONOMETRY

ELEVENTH EDITION

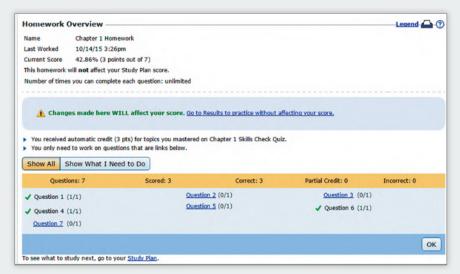




Get the Most Out of MyLab Math

MyLab™ Math is the teaching and learning platform that empowers instructors to reach *every* student. By combining trusted author content with digital tools and a flexible platform, MyLab Math personalizes the learning experience and improves results for each student.

- Flexible platform—Your course is unique. Whether you'd like to build your own assignments, teach many sections, or set prerequisites, you have flexibility to easily create *your* course to fit *your* needs.
- Personalized learning—Each student learns at a different pace.
 Personalized learning pinpoints the areas each student needs to practice, giving every student the support they need when and where they need it to be successful. A variety of options to personalize learning in MyLab Math:
 - With Companion Study Plan Assignments you can assign the Study Plan as a prerequisite to a test or quiz, guiding students through the concepts they need to master.
 - With Personalized Homework, students take a quiz or test and receive a subsequent homework assignment that is personalized based on their performance. This way, students can focus on just the topics they have not yet mastered.



To the Student

As you begin, you may feel anxious about the number of theorems, definitions, procedures, and equations. You may wonder if you can learn it all in time. Don't worry—your concerns are normal. This textbook was written with you in mind. If you attend class, work hard, and read and study this text, you will build the knowledge and skills you need to be successful. Here's how you can use the text to your benefit.

Read Carefully

When you get busy, it's easy to skip reading and go right to the problems. Don't ... the text has a large number of examples and clear explanations to help you break down the mathematics into easy-to-understand steps. Reading will provide you with a clearer understanding, beyond simple memorization. Read before class (not after) so you can ask questions about anything you didn't understand. You'll be amazed at how much more you'll get out of class if you do this.

Use the Features


I use many different methods in the classroom to communicate. Those methods, when incorporated into the text, are called "features." The features serve many purposes, from providing timely review of material you learned before (just when you need it) to providing organized review sessions to help you prepare for quizzes and tests. Take advantage of the features and you will master the material.

To make this easier, we've provided a brief guide to getting the most from this text. Refer to "Prepare for Class," "Practice," and "Review" at the front of the text. Spend fifteen minutes reviewing the guide and familiarizing yourself with the features by flipping to the page numbers provided. Then, as you read, use them. This is the best way to make the most of your text.

Please do not hesitate to contact me through Pearson Education, with any questions, comments, or suggestions for improving this text. I look forward to hearing from you, and good luck with all of your studies.

Best Wishes!

Michael Sullivan



Prepare for Class "Read the Book"

Feature	Description	Benefit	Page
Every Chapter Oper	ner begins with		
Chapter-Opening Topic & Project	Each chapter begins with a discussion of a topic of current interest and ends with a related project.	The Project lets you apply what you learned to solve a problem related to the topic.	414
Internet-Based Projects	The projects allow for the integration of spreadsheet technology that you will need to be a productive member of the workforce.	The projects give you an opportunity to collaborate and use mathematics to deal with issues of current interest.	516
Every Section begin	ns with		
LEARNING OBJECTIVES 2	Each section begins with a list of objectives. Objectives also appear in the text where the objective is covered.	These focus your study by emphasizing what's most important and where to find it.	435
Sections contain			
PREPARING FOR THIS SECTION	Most sections begin with a list of key concepts to review with page numbers.	Ever forget what you've learned? This feature highlights previously learned material to be used in this section. Review it, and you'll always be prepared to move forward.	435
Now Work the 'Are You Prepared?' Problems	Problems that assess whether you have the prerequisite knowledge for the upcoming section.	Not sure you need the Preparing for This Section review? Work the 'Are You Prepared?' problems. If you get one wrong, you'll know exactly what you need to review and where to review it!	435, 446
Now Work PROBLEMS	These follow most examples and direct you to a related exercise.	We learn best by doing. You'll solidify your understanding of examples if you try a similar problem right away, to be sure you understand what you've just read.	442, 447
WARNING	Warnings are provided in the text.	These point out common mistakes and help you to avoid them.	469
Exploration and Seeing the Concept	These graphing utility activities foreshadow a concept or solidify a concept just presented.	You will obtain a deeper and more intuitive understanding of theorems and definitions.	430, 455
In Words	These provide alternative descriptions of select definitions and theorems.	Does math ever look foreign to you? This feature translates math into plain English.	452
	These appear next to information essential for the study of calculus.	Pay attention–if you spend extra time now, you'll do better later!	210, 419, 442
SHOWCASE EXAMPLES	These examples provide "how-to" instruction by offering a guided, step-by-step approach to solving a problem.	With each step presented on the left and the mathematics displayed on the right, you can immediately see how each step is used.	381
Model It! Examples and Problems	These examples and problems require you to build a mathematical model from either a verbal description or data. The homework Model It! problems are marked by purple headings.	It is rare for a problem to come in the form "Solve the following equation." Rather, the equation must be developed based on an explanation of the problem. These problems require you to develop models to find a solution to the problem.	459, 488
NEW! Need to Review?	These margin notes provide a just-in- time reminder of a concept needed now, but covered in an earlier section of the book. Each note is back- referenced to the chapter, section and page where the concept was originally discussed.	Sometimes as you read, you encounter a word or concept you know you've seen before, but don't remember exactly what it means. This feature will point you to where you first learned the word or concept. A quick review now will help you see the connection to what you are learning for the first time and make remembering easier the next time.	428

Practice "Work the Problems"

Feature	Description	Benefit	Page
'Are You Prepared?' Problems	These assess your retention of the prerequisite material you'll need. Answers are given at the end of the section exercises. This feature is related to the Preparing for This Section feature.	Do you always remember what you've learned? Working these problems is the best way to find out. If you get one wrong, you'll know exactly what you need to review and where to review it!	452, 460
Concepts and Vocabulary	These short-answer questions, mainly Fill-in-the-Blank, Multiple-Choice and True/False items, assess your understanding of key definitions and concepts in the current section.	It is difficult to learn math without knowing the language of mathematics. These problems test your understanding of the formulas and vocabulary.	446
Skill Building	Correlated with section examples, these problems provide straightforward practice.	It's important to dig in and develop your skills. These problems provide you with ample opportunity to do so.	446–448
Applications and Extensions	These problems allow you to apply your skills to real-world problems. They also allow you to extend concepts learned in the section.	You will see that the material learned within the section has many uses in everyday life.	449–451
NEW! Challenge Problems	These problems have been added in most sections and appear at the end of the Application and Extensions exercises. They are intended to be thought-provoking, requiring some ingenuity to solve.	Are you a student who likes being challenged? Then the Challenge Problems are for you! Your professor might also choose to assign a challenge problem as a group project. The ability to work with a team is a highly regarded skill in the working world.	451
Explaining Concepts: Discussion and Writing	"Discussion and Writing" problems are colored red. They support class discussion, verbalization of mathematical ideas, and writing and research projects.	To verbalize an idea, or to describe it clearly in writing, shows real understanding. These problems nurture that understanding. Many are challenging, but you'll get out what you put in.	451
Retain Your Knowledge	These problems allow you to practice content learned earlier in the course.	Remembering how to solve all the different kinds of problems that you encounter throughout the course is difficult. This practice helps you remember.	451
Now Work Problems	Many examples refer you to a related homework problem. These related problems are marked by a pencil and orange numbers.	If you get stuck while working problems, look for the closest Now Work problem, and refer to the related example to see if it helps.	444, 447, 448
Review Exercises	Every chapter concludes with a comprehensive list of exercises to pratice. Use the list of objectives to determine the objective and examples that correspond to the problems.	Work these problems to ensure that you understand all the skills and concepts of the chapter. Think of it as a comprehensive review of the chapter.	511–514

Review "Study for Quizzes and Tests"

Feature	Description	Benefit	Page
The Chapter Review	at the end of each chapter contains		
Things to Know	A detailed list of important theorems, formulas, and definitions from the chapter.	Review these and you'll know the most important material in the chapter!	509–510
You Should Be Able to	Contains a complete list of objectives by section, examples that illustrate the objective, and practice exercises that test your understanding of the objective.	Do the recommended exercises and you'll have mastered the key material. If you get something wrong, go back and work through the objective listed and try again.	510–511
Review Exercises	These provide comprehensive review and practice of key skills, matched to the Learning Objectives for each section.	Practice makes perfect. These problems combine exercises from all sections, giving you a comprehensive review in one place.	511–514
Chapter Test	About 15–20 problems that can be taken as a Chapter Test. Be sure to take the Chapter Test under test conditions—no notes!	Be prepared. Take the sample practice test under test conditions. This will get you ready for your instructor's test. If you get a problem wrong, you can watch the Chapter Test Prep Video.	514
Cumulative Review	These problem sets appear at the end of each chapter, beginning with Chapter 2. They combine problems from previous chapters, providing an ongoing cumulative review. When you use them in conjunction with the Retain Your Knowledge problems, you will be ready for the final exam.	These problem sets are really important. Completing them will ensure that you are not forgetting anything as you go. This will go a long way toward keeping you primed for the final exam.	515
Chapter Projects	The Chapter Projects apply to what you've learned in the chapter. Additional projects are available on the Instructor's Resource Center (IRC).	The Chapter Projects give you an opportunity to use what you've learned in the chapter to the opening topic. If your instructor allows, these make excellent opportunities to work in a group, which is often the best way to learn math.	516
Internet-Based Projects	In selected chapters, a Web-based project is given.	These projects give you an opportunity to collaborate and use mathematics to deal with issues of current interest by using the Internet to research and collect data.	516

For the family

Katy (Murphy) and Pat Shannon, Patrick, Ryan

Mike and Yola Michael, Kevin, Marissa

Dan and Sheila Maeve, Sean, Nolan

Colleen (O'Hara) and Bill Kaleigh, Billy, Timmy

Algebra & Trigonometry

Eleventh Edition

Michael Sullivan

Chicago State University



Director, Portfolio Management: Anne Kelly Senior Portfolio Management Analyst: Dawn Murrin Portfolio Management Administrator: Joseph Colella Manager, Courseware QA: Mary Durnwald

Manager, Courseware QA: Mary Durnwald VP, Production & Digital Studio: Ruth Berry

Manager Producer: Vicki Dreyfus Associate Producer: Stacey Miller

Manager, Content Development: Kristina Evans Senior Content Developer: Megan M. Burns

Managing Producer: Scott Disanno Content Producer: Peggy McMahon Product Marketing Director: Erin Kelly Product Marketer for Precalculus: Stacey Sveum Product Marketing Assistant: Shannon McCormack

Field Marketing Manager: Peggy Lucas

Senior Publishing Services Analyst, Author Support: Joe Vetere

Manager, Rights/ Permissions: Gina Cheselka

Manager Design: Blair Brown

Manufacturing Buyer: Carol Melville, LSC Communications

Cover Illustration: Tamara Newnam

Cover Design: Jerilyn Bokorick, Pearson CSC

Full Service Vendor: Pearson, CSC

Full Service Project Management: Pearson CSC, Rose Kernan

Composition: Pearson CSC

Copyright © 2020, 2016, 2012 by Pearson Education, Inc. 221 River Street, Hoboken, NJ 07030.

All Rights Reserved. Printed in the United States of America. This publication is protected by copyright, and permission should be obtained from the publisher prior to any prohibited reproduction, storage in a retrieval system, or transmission in any form or by any means, electronic, mechanical, photocopying, recording, or otherwise. For information regarding permissions, request forms and the appropriate contacts within the Pearson Education Global Rights & Permissions department, please visit www.pearsoned.com/permissions/.

Attributions of third party content appear on page C-1, which constitutes an extension of this copyright page.

MICROSOFT® AND WINDOWS® ARE REGISTERED TRADEMARKS OF THE MICROSOFT CORPORATION IN THE U.S.A. AND OTHER COUNTRIES. SCREEN SHOTS AND ICONS REPRINTED WITH PERMISSION FROM THE MICROSOFT CORPORATION. THIS BOOK IS NOT SPONSORED OR ENDORSED BY OR AFFILIATED WITH THE MICROSOFT CORPORATION.

MICROSOFT AND/OR ITS RESPECTIVE SUPPLIERS MAKE NO REPRESENTATIONS ABOUT THE SUITABILITY OF THE INFORMATION CONTAINED IN THE DOCUMENTS AND RELATED GRAPHICS PUBLISHED AS PART OF THE SERVICES FOR ANY PURPOSE. ALL SUCH DOCUMENTS AND RELATED GRAPHICS ARE PROVIDED "AS IS" WITHOUT WARRANTY OF ANY KIND. MICROSOFT AND/OR ITS RESPECTIVE SUPPLIERS HEREBY DISCLAIM ALL WARRANTIES AND CONDITIONS WITH REGARD TO THIS INFORMATION, INCLUDING ALL WARRANTIES AND CONDITIONS OF MERCHANTABILITY, WHETHER EXPRESS, IMPLIED OR STATUTORY, FITNESS FOR A PARTICULAR PURPOSE, TITLE AND NON-INFRINGEMENT. IN NO EVENT SHALL MICROSOFT AND/OR ITS RESPECTIVE SUPPLIERS BE LIABLE FOR ANY SPECIAL, INDIRECT OR CONSEQUENTIAL DAMAGES OR ANY DAMAGES WHATSOEVER RESULTING FROM LOSS OF USE, DATA OR PROFITS, WHETHER IN AN ACTION OF CONTRACT, NEGLIGENCE OR OTHER TORTIOUS ACTION, ARISING OUT OF OR IN CONNECTION WITH THE USE OR PERFORMANCE OF INFORMATION AVAILABLE FROM THE SERVICES. THE DOCUMENTS AND RELATED GRAPHICS CONTAINED HEREIN COULD INCLUDE TECHNICAL INACCURACIES OR TYPOGRAPHICAL ERRORS. CHANGES ARE PERIODICALLY ADDED TO THE INFORMATION HEREIN MICROSOFT AND/OR ITS RESPECTIVE SUPPLIERS MAY MAKE IMPROVEMENTS AND/OR CHANGES IN THE PRODUCT(S) AND/OR THE PROGRAM(S) DESCRIBED HEREIN AT ANY TIME. PARTIAL SCREEN SHOTS MAY BE VIEWED IN FULL WITHIN THE SOFTWARE VERSION SPECIFIED.

PEARSON, ALWAYS LEARNING, and MYLAB™MATH are exclusive trademarks owned by Pearson Education, Inc. or its affiliates in the U.S. and/or other countries.

Unless otherwise indicated herein, any third-party trademarks that may appear in this work are the property of their respective owners and any references to third-party trademarks, logos or other trade dress are for demonstrative or descriptive purposes only. Such references are not intended to imply any sponsorship, endorsement, authorization, or promotion of Pearson's products by the owners of such marks, or any relationship between the owner and Pearson Education, Inc. or its affiliates, authors, licensees or distributors.

The student edition of this book has been cataloged by the Library of Congress as follows: Library of Congress Cataloging-in-Publication Data

Names: Sullivan, Michael, 1942- author.

Title: Algebra & Trigonometry / Michael Sullivan (Chicago State

University).

Other titles: Algebra and Trigonometry

Description: Eleventh edition. | Boston: Pearson, [2020] | Includes

index.

Identifiers: LCCN 2018048214 | ISBN 9780135163078

Subjects: LCSH: Algebra--Textbooks. | Algebra--Study and teaching

(Higher)

Trigonometry--Textbooks. | Trigonometry--Study and teaching (Higher) Classification: LCC QA154.3 .S73 2020 | DDC 512/.13--dc23 LC record

available at https://lccn.loc.gov/2018048214

1 19

About the Cover:

The image on this book's cover was inspired by a talk given by Michael Sullivan III: *Is Mathematical Talent Overrated?*

The answer is yes. In mathematics, innate talent plays a much smaller role than grit and motivation as you work toward your goal. If you put in the time and hard work, you can succeed in your math course—just as an athlete must work to medal in their sport.



Contents

	Thre	ee Distinct Series	xix
	The	Flagship Series	XX
	Pref	ace to the Instructor	xxi
	Get	the Most Out of MyLab Math	xxvi
	Res	ources for Success	xxvii
	Арр	lications Index	xxix
D	Pov	view	1
R	KE		1
	R.1	Real Numbers Work with Sets • Classify Numbers • Evaluate Numerical Expressions • Work with Properties of Real Numbers	2
	R.2	Algebra Essentials Graph Inequalities • Find Distance on the Real Number Line • Evaluate Algebraic Expressions • Determine the Domain of a Variable • Use the Laws of Exponents • Evaluate Square Roots • Use a Calculator to Evaluate Exponents • Use Scientific Notation	17
	R.3	Geometry Essentials Use the Pythagorean Theorem and Its Converse • Know Geometry Formulas • Understand Congruent Triangles and Similar Triangles	30
	R.4	Polynomials Recognize Monomials • Recognize Polynomials • Add and Subtract Polynomials • Multiply Polynomials • Know Formulas for Special Products • Divide Polynomials Using Long Division • Work with Polynomials in Two Variables	39
	R.5	Factoring Polynomials Factor the Difference of Two Squares and the Sum and Difference of Two Cubes • Factor Perfect Squares • Factor a Second-Degree Polynomial: $x^2 + Bx + C$ • Factor by Grouping • Factor a Second-Degree Polynomial: $Ax^2 + Bx + C$, $A \ne 1$ • Complete the Square	49
	R.6	Synthetic Division Divide Polynomials Using Synthetic Division	57
	R.7	Rational Expressions Reduce a Rational Expression to Lowest Terms • Multiply and Divide Rational Expressions • Add and Subtract Rational Expressions • Use the Least Common Multiple Method • Simplify Complex Rational Expressions	61
	R.8	nth Roots; Rational Exponents Work with <i>n</i> th Roots • Simplify Radicals • Rationalize Denominators and Numerators • Simplify Expressions with Rational Exponents	72
1	Equ	uations and Inequalities	81
	1.1	Linear Equations Solve a Linear Equation • Solve Equations That Lead to Linear Equations • Solve Problems That Can Be Modeled by Linear Equations	82
	1.2	Quadratic Equations Solve a Quadratic Equation by Factoring • Solve a Quadratic Equation Using the Square Root Method • Solve a Quadratic Equation by Completing the Square • Solve a Quadratic Equation Using the Quadratic Formula • Solve Problems That Can Be Modeled by Quadratic Equations	92

		Number System Add, Subtract, Multiply, and Divide Complex Numbers • Solve Quadratic Equations in the Complex Number System	104
	1.4	Radical Equations; Equations Quadratic in Form; Factorable Equations Solve Radical Equations • Solve Equations Quadratic in Form • Solve Equations by Factoring	113
	1.5	Solving Inequalities Use Interval Notation • Use Properties of Inequalities • Solve Inequalities • Solve Combined Inequalities	119
	1.6	Equations and Inequalities Involving Absolute Value Solve Equations Involving Absolute Value • Solve Inequalities Involving Absolute Value	130
	1.7	Problem Solving: Interest, Mixture, Uniform Motion, Constant Rate Job Applications Translate Verbal Descriptions into Mathematical Expressions • Solve Interest Problems • Solve Mixture Problems • Solve Uniform Motion Problems • Solve Constant Rate Job Problems	134
		Chapter Review	144
		Chapter Test	147
		Chapter Projects	147
2	Gra	phs :	149
_			
	21	The Distance and Midpoint Formulas	150
	2.1	The Distance and Midpoint Formulas Use the Distance Formula • Use the Midpoint Formula	150
			150
	2.2	Use the Distance Formula • Use the Midpoint Formula Graphs of Equations in Two Variables; Intercepts; Symmetry Graph Equations by Plotting Points • Find Intercepts from a Graph • Find Intercepts from an Equation • Test an Equation for Symmetry with Respect to the x-Axis, the y-Axis, and the Origin • Know How to Graph Key	
	2.2	Graphs of Equations in Two Variables; Intercepts; Symmetry Graph Equations by Plotting Points • Find Intercepts from a Graph • Find Intercepts from an Equation • Test an Equation for Symmetry with Respect to the x-Axis, the y-Axis, and the Origin • Know How to Graph Key Equations Lines Calculate and Interpret the Slope of a Line • Graph Lines Given a Point and the Slope • Find the Equation of a Vertical Line • Use the Point-Slope Form of a Line; Identify Horizontal Lines • Use the Slope-Intercept Form of a Line • Find an Equation of a Line Given Two Points • Graph Lines Written in General Form Using Intercepts • Find Equations of Parallel Lines • Find	158
	2.2	Graphs of Equations in Two Variables; Intercepts; Symmetry Graph Equations by Plotting Points • Find Intercepts from a Graph • Find Intercepts from an Equation • Test an Equation for Symmetry with Respect to the x-Axis, the y-Axis, and the Origin • Know How to Graph Key Equations Lines Calculate and Interpret the Slope of a Line • Graph Lines Given a Point and the Slope • Find the Equation of a Vertical Line • Use the Point-Slope Form of a Line; Identify Horizontal Lines • Use the Slope-Intercept Form of a Line • Find an Equation of a Line Given Two Points • Graph Lines Written in General Form Using Intercepts • Find Equations of Parallel Lines • Find Equations of Perpendicular Lines Circles Write the Standard Form of the Equation of a Circle • Graph a Circle	158
	2.2	Graphs of Equations in Two Variables; Intercepts; Symmetry Graph Equations by Plotting Points • Find Intercepts from a Graph • Find Intercepts from an Equation • Test an Equation for Symmetry with Respect to the x-Axis, the y-Axis, and the Origin • Know How to Graph Key Equations Lines Calculate and Interpret the Slope of a Line • Graph Lines Given a Point and the Slope • Find the Equation of a Vertical Line • Use the Point-Slope Form of a Line; Identify Horizontal Lines • Use the Slope-Intercept Form of a Line • Find an Equation of a Line Given Two Points • Graph Lines Written in General Form Using Intercepts • Find Equations of Parallel Lines • Find Equations of Perpendicular Lines Circles Write the Standard Form of the Equation of a Circle • Graph a Circle • Work with the General Form of the Equation of a Circle Variation Construct a Model Using Direct Variation • Construct a Model Using	158 169 185
	2.2	Graphs of Equations in Two Variables; Intercepts; Symmetry Graph Equations by Plotting Points • Find Intercepts from a Graph • Find Intercepts from an Equation • Test an Equation for Symmetry with Respect to the x-Axis, the y-Axis, and the Origin • Know How to Graph Key Equations Lines Calculate and Interpret the Slope of a Line • Graph Lines Given a Point and the Slope • Find the Equation of a Vertical Line • Use the Point-Slope Form of a Line; Identify Horizontal Lines • Use the Slope-Intercept Form of a Line • Find an Equation of a Line Given Two Points • Graph Lines Written in General Form Using Intercepts • Find Equations of Parallel Lines • Find Equations of Perpendicular Lines Circles Write the Standard Form of the Equation of a Circle • Graph a Circle • Work with the General Form of the Equation of a Circle Variation Construct a Model Using Direct Variation • Construct a Model Using Inverse Variation • Construct a Model Using Joint Variation	158 169 185 191
	2.2	Graphs of Equations in Two Variables; Intercepts; Symmetry Graph Equations by Plotting Points • Find Intercepts from a Graph • Find Intercepts from an Equation • Test an Equation for Symmetry with Respect to the x-Axis, the y-Axis, and the Origin • Know How to Graph Key Equations Lines Calculate and Interpret the Slope of a Line • Graph Lines Given a Point and the Slope • Find the Equation of a Vertical Line • Use the Point-Slope Form of a Line; Identify Horizontal Lines • Use the Slope-Intercept Form of a Line • Find an Equation of a Line Given Two Points • Graph Lines Written in General Form Using Intercepts • Find Equations of Parallel Lines • Find Equations of Perpendicular Lines Circles Write the Standard Form of the Equation of a Circle • Graph a Circle • Work with the General Form of the Equation of a Circle Variation Construct a Model Using Direct Variation • Construct a Model Using Inverse Variation • Construct a Model Using Joint Variation Chapter Review	158 169 185 191

1.3 Complex Numbers; Quadratic Equations in the Complex

3	Fur	nctions and Their Graphs	202
	3.1	Functions Describe a Relation • Determine Whether a Relation Represents a Function • Use Function Notation; Find the Value of a Function • Find the Difference Quotient of a Function • Find the Domain of a Function Defined by an Equation • Form the Sum, Difference, Product, and Quotient of Two Functions	203
	3.2	The Graph of a Function Identify the Graph of a Function • Obtain Information from or about the Graph of a Function	219
	3.3	Properties of Functions Identify Even and Odd Functions from a Graph • Identify Even and Odd Functions from an Equation • Use a Graph to Determine Where a Function Is Increasing, Decreasing, or Constant • Use a Graph to Locate Local Maxima and Local Minima • Use a Graph to Locate the Absolute Maximum and the Absolute Minimum • Use a Graphing Utility to Approximate Local Maxima and Local Minima and to Determine Where a Function Is Increasing or Decreasing • Find the Average Rate of Change of a Function	229
	3.4	Library of Functions; Piecewise-defined Functions Graph the Functions Listed in the Library of Functions • Analyze a Piecewise-defined Function	242
	3.5	Graphing Techniques: Transformations Graph Functions Using Vertical and Horizontal Shifts • Graph Functions Using Compressions and Stretches • Graph Functions Using Reflections about the <i>x</i> -Axis and the <i>y</i> -Axis	254
	3.6	Mathematical Models: Building Functions Build and Analyze Functions	267
		Chapter Review	273
		Chapter Test	277
		Cumulative Review	278
		Chapter Projects	278
4	Lin	ear and Quadratic Functions	280
	4.1	Properties of Linear Functions and Linear Models Graph Linear Functions • Use Average Rate of Change to Identify Linear Functions • Determine Whether a Linear Function Is Increasing, Decreasing, or Constant • Build Linear Models from Verbal Descriptions	281
	4.2	Building Linear Models from Data Draw and Interpret Scatter Plots. • Distinguish between Linear and Nonlinear Relations • Use a Graphing Utility to Find the Line of Best Fit	291
	4.3	Quadratic Functions and Their Properties Graph a Quadratic Function Using Transformations • Identify the Vertex and Axis of Symmetry of a Parabola • Graph a Quadratic Function Using Its Vertex, Axis, and Intercepts • Find a Quadratic Function Given Its Vertex and One Other Point • Find the Maximum or Minimum Value of a Quadratic Function	299
	4.4	Building Quadratic Models from Verbal Descriptions and from Data Build Quadratic Models from Verbal Descriptions • Build Quadratic Models from Data	312

	4.5	Inequalities Involving Quadratic Functions Solve Inequalities Involving a Quadratic Function	321
		Chapter Review	325
		Chapter Test	327
		Cumulative Review	328
		Chapter Projects	329
_			
5	Pol	ynomial and Rational Functions	330
	5.1	Polynomial Functions Identify Polynomial Functions and Their Degree • Graph Polynomial Functions Using Transformations • Identify the Real Zeros of a Polynomial Function and Their Multiplicity	331
	5.2	Graphing Polynomial Functions; Models Graph a Polynomial Function • Graph a Polynomial Function Using a Graphing Utility • Build Cubic Models from Data	346
	5.3	Properties of Rational Functions Find the Domain of a Rational Function • Find the Vertical Asymptotes of a Rational Function • Find a Horizontal or an Oblique Asymptote of a Rational Function	354
	5.4	The Graph of a Rational Function Graph a Rational Function • Solve Applied Problems Involving Rational Functions	365
	5.5	Polynomial and Rational Inequalities Solve Polynomial Inequalities • Solve Rational Inequalities	380
	5.6	The Real Zeros of a Polynomial Function Use the Remainder and Factor Theorems • Use Descartes' Rule of Signs to Determine the Number of Positive and the Number of Negative Real Zeros of a Polynomial Function • Use the Rational Zeros Theorem to List the Potential Rational Zeros of a Polynomial Function • Find the Real Zeros of a Polynomial Function • Solve Polynomial Equations • Use the Theorem for Bounds on Zeros • Use the Intermediate Value of Theorem	387
	5.7	Complex Zeros; Fundamental Theorem of Algebra Use the Conjugate Pairs Theorem • Find a Polynomial Function with Specified Zeros • Find the Complex Zeros of a Polynomial Function	401
		Chapter Review	408
		Chapter Test	411
		Cumulative Review	412
		Chapter Projects	413
6	Ext	ponential and Logarithmic Functions	414
	6.1	Composite Functions Form a Composite Function • Find the Domain of a Composite Function	415
	6.2	One-to-One Functions; Inverse Functions Determine Whether a Function Is One-to-One • Obtain the Graph of the Inverse Function from the Graph of a One-to-One Function • Verify an Inverse Function • Find the Inverse of a Function Defined by an Equation	423
	6.3	Exponential Functions Evaluate Exponential Functions • Graph Exponential Functions • Define the Number e • Solve Exponential Equations	435

6.4	Logarithmic Functions Change Exponential Statements to Logarithmic Statements and Logarithmic Statements to Exponential Statements • Evaluate Logarithmic Expressions • Determine the Domain of a Logarithmic Function • Graph Logarithmic Functions • Solve Logarithmic Equations	452
6.5	Properties of Logarithms Work with the Properties of Logarithms • Write a Logarithmic Expression as a Sum or Difference of Logarithms • Write a Logarithmic Expression as a Single Logarithm • Evaluate Logarithms Whose Base Is Neither 10 Nor <i>e</i>	465
6.6	Logarithmic and Exponential Equations Solve Logarithmic Equations • Solve Exponential Equations • Solve Logarithmic and Exponential Equations Using a Graphing Utility	474
6.7	Financial Models Determine the Future Value of a Lump Sum of Money • Calculate Effective Rates of Return • Determine the Present Value of a Lump Sum of Money • Determine the Rate of Interest or the Time Required to Double a Lump Sum of Money	481
6.8	Exponential Growth and Decay Models; Newton's Law; Logistic Growth and Decay Models Model Populations That Obey the Law of Uninhibited Growth • Model Populations That Obey the Law of Uninhibited Decay • Use Newton's Law of Cooling • Use Logistic Models	491
6.9	Building Exponential, Logarithmic, and Logistic Models from Data Build an Exponential Model from Data • Build a Logarithmic Model from Data • Build a Logistic Model from Data	502
	Chapter Review	509
	Chapter Test	514
	Cumulative Review	515
	Chapter Projects	516
Tri	gonometric Functions !	517
7.1		518
7.2	Right Triangle Trigonometry Find the Values of Trigonometric Functions of Acute Angles • Use Fundamental Identities • Find the Values of the Remaining Trigonometric Functions, Given the Value of One of Them • Use the Complementary Angle Theorem	531
7.3	Computing the Values of Trigonometric Functions of Acute Angles	543
	Find the Exact Values of the Trigonometric Functions of $\frac{\pi}{4} = 45^{\circ} \cdot \text{Find}$	
	the Exact Values of the Trigonometric Functions of $\frac{\pi}{6} = 30^{\circ}$ and $\frac{\pi}{3} = 60^{\circ}$	
	• Use a Calculator to Approximate the Values of the Trigonometric	
	Functions of Acute Angles • Model and Solve Applied Problems Involving	
	Right Triangles	

	7.4	Trigonometric Functions of Any Angle Find the Exact Values of the Trigonometric Functions for Any Angle • Use Coterminal Angles to Find the Exact Value of a Trigonometric Function • Determine the Signs of the Trigonometric Functions of an Angle in a Given Quadrant • Find the Reference Angle of an Angle • Use a Reference Angle to Find the Exact Value of a Trigonometric Function • Find the Exact Values of the Trigonometric Functions of an Angle, Given Information about the Functions	555
	7.5	Unit Circle Approach; Properties of the Trigonometric Functions Find the Exact Values of the Trigonometric Functions Using the Unit Circle • Know the Domain and Range of the Trigonometric Functions • Use Periodic Properties to Find the Exact Values of the Trigonometric Functions • Use Even-Odd Properties to Find the Exact Values of the Trigonometric Functions	566
	7.6	Graphs of the Sine and Cosine Functions Graph the Sine Function $y = \sin x$ and Functions of the Form $y = A \sin(\omega x)$ • Graph the Cosine Function $y = \cos x$ and Functions of the Form $y = A \cos(\omega x)$ • Determine the Amplitude and Period of Sinusoidal Functions • Graph Sinusoidal Functions Using Key Points • Find an Equation for a Sinusoidal Graph	579
	7.7	Graphs of the Tangent, Cotangent, Cosecant, and Secant Functions Graph the Tangent Function $y = \tan x$ and the Cotangent Function $y = \cot x$ • Graph Functions of the Form $y = A \tan(\omega x) + B$ and $y = A \cot(\omega x) + B$ • Graph the Cosecant Function $y = \csc x$ and the Secant Function $y = \sec x$ • Graph Functions of the Form $y = A \csc(\omega x) + B$ and $y = A \sec(\omega x) + B$	594
	7.8	Phase Shift; Sinusoidal Curve Fitting Graph Sinusoidal Functions of the Form $y = A \sin(\omega x - \phi) + B$ • Build Sinusoidal Models from Data	601
		Chapter Review	613
		Chapter Test	618
		Cumulative Review	619
		Chapter Projects	620
8	Ana	alytic Trigonometry	521
	8.1	The Inverse Sine, Cosine, and Tangent Functions Define the Inverse Sine Function • Find the Value of an Inverse Sine Function • Define the Inverse Cosine Function • Find the Value of an Inverse Cosine Function • Define the Inverse Tangent Function • Find the Value of an Inverse Tangent Function • Use Properties of Inverse Functions to Find Exact Values of Certain Composite Functions • Find the Inverse Function of a Trigonometric Function • Solve Equations involving Inverse Trigonometric Functions	622
	8.2	The Inverse Trigonometric Functions (Continued) Define the Inverse Secant, Cosecant, and Cotangent Functions • Find the Value of Inverse Secant, Cosecant, and Cotangent Functions • Find the Exact Value of Composite Functions Involving the Inverse Trigonometric Functions • Write a Trigonometric Expression as an Algebraic Expression	635
	8.3	Trigonometric Equations Solve Equations Involving a Single Trigonometric Function • Solve Trigonometric Equations Using a Calculator • Solve Trigonometric Equations Quadratic in Form • Solve Trigonometric Equations Using Fundamental Identities • Solve Trigonometric Equations Using a Graphing Utility	641

	0.4	Use Algebra to Simplify Trigonometric Expressions • Establish Identities	651
	8.5	Sum and Difference Formulas Use Sum and Difference Formulas to Find Exact Values • Use Sum and Difference Formulas to Establish Identities • Use Sum and Difference Formulas Involving Inverse Trigonometric Functions • Solve Trigonometric Equations Linear in Sine and Cosine	659
	8.6	Double-angle and Half-angle Formulas Use Double-angle Formulas to Find Exact Values • Use Double-angle Formulas to Establish Identities • Use Half-angle Formulas to Find Exact Values	672
	8.7	Product-to-Sum and Sum-to-Product Formulas Express Products as Sums • Express Sums as Products	683
		Chapter Review	687
		Chapter Test	690
		Cumulative Review	691
		Chapter Projects	692
9	App	olications of Trigonometric Functions	693
	9.1	Applications Involving Right Triangles Solve Right Triangles • Solve Applied Problems	694
	9.2	The Law of Sines Solve SAA or ASA Triangles • Solve SSA Triangles • Solve Applied Problems	700
	9.3	The Law of Cosines Solve SAS Triangles • Solve SSS Triangles • Solve Applied Problems	711
	9.4	Area of a Triangle Find the Area of SAS Triangles • Find the Area of SSS Triangles	718
	9.5	Simple Harmonic Motion; Damped Motion; Combining Waves Build a Model for an Object in Simple Harmonic Motion • Analyze Simple Harmonic Motion • Analyze an Object in Damped Motion • Graph the Sum of Two Functions	724
		Chapter Review	734
		Chapter Test	736
		Cumulative Review	737
		Chapter Projects	737
	Pol	ar Coordinates; Vectors	739
	10.1	Polar Coordinates Plot Points Using Polar Coordinates • Convert from Polar Coordinates to Rectangular Coordinates • Convert from Rectangular Coordinates to Polar Coordinates • Transform Equations between Polar and Rectangular Forms	740
	10.2	Polar Equations and Graphs Identify and Graph Polar Equations by Converting to Rectangular Equations • Test Polar Equations for Symmetry • Graph Polar Equations by Plotting Points	749
	10.3	The Complex Plane; De Moivre's Theorem Plot Points in the Complex Plane • Convert a Complex Number between Rectangular Form and Polar Form or Exponential Form • Find Products and Quotients of Complex Numbers • Use De Moivre's Theorem • Find Complex Roots	764

	10.4	Vectors Graph Vectors • Find a Position Vector • Add and Subtract Vectors Algebraically • Find a Scalar Multiple and the Magnitude of a Vector • Find a Unit Vector • Find a Vector from Its Direction and Magnitude • Model with Vectors	773
	10.5	The Dot Product Find the Dot Product of Two Vectors • Find the Angle between Two Vectors • Determine Whether Two Vectors Are Parallel • Determine Whether Two Vectors Are Orthogonal • Decompose a Vector into Two Orthogonal Vectors • Compute Work	788
		Chapter Review	795
		Chapter Test	798
		Cumulative Review	799
		Chapter Projects	799
11	Ana	alytic Geometry	800
	11.1	Conics Know the Names of the Conics	801
	11.2	The Parabola Analyze Parabolas with Vertex at the Origin \bullet Analyze Parabolas with Vertex at (h, k) \bullet Solve Applied Problems Involving Parabolas	802
	11.3	The Ellipse Analyze Ellipses with Center at the Origin • Analyze Ellipses with Center at (h, k) • Solve Applied Problems Involving Ellipses	811
	11.4	The Hyperbola Analyze Hyperbolas with Center at the Origin \bullet Find the Asymptotes of a Hyperbola \bullet Analyze Hyperbolas with Center at (h, k) \bullet Solve Applied Problems Involving Hyperbolas	821
	11.5	Rotation of Axes; General Form of a Conic Identify a Conic • Use a Rotation of Axes to Transform Equations • Analyze an Equation Using a Rotation of Axes • Identify Conics without Rotating the Axes	834
	11.6	Polar Equations of Conics Analyze and Graph Polar Equations of Conics • Convert the Polar Equation of a Conic to a Rectangular Equation	842
	11.7	Plane Curves and Parametric Equations Graph Parametric Equations • Find a Rectangular Equation for a Plane Curve Defined Parametrically • Use Time as a Parameter in Parametric Equations • Find Parametric Equations for Plane Curves Defined by Rectangular Equations	849
		Chapter Review	862
		Chapter Test	864
		Cumulative Review	865
		Chapter Projects	865
12	Svs	stems of Equations and Inequalities	867
	12.1	Systems of Linear Equations: Substitution and Elimination Solve Systems of Equations by Substitution • Solve Systems of Equations by Elimination • Identify Inconsistent Systems of Equations Containing	868

Two Variables • Express the Solution of a System of Dependent Equations

		Containing Two Variables • Solve Systems of Three Equations Containing Three Variables • Identify Inconsistent Systems of Equations Containing Three Variables • Express the Solution of a System of Dependent Equations Containing Three Variables	
	12.2	Systems of Linear Equations: Matrices Write the Augmented Matrix of a System of Linear Equations • Write the System of Equations from the Augmented Matrix • Perform Row Operations on a Matrix • Solve a System of Linear Equations Using Matrices	882
	12.3	Systems of Linear Equations: Determinants Evaluate 2 by 2 Determinants • Use Cramer's Rule to Solve a System of Two Equations Containing Two Variables • Evaluate 3 by 3 Determinants • Use Cramer's Rule to Solve a System of Three Equations Containing Three Variables • Know Properties of Determinants	896
	12.4	Matrix Algebra Find the Sum and Difference of Two Matrices • Find Scalar Multiples of a Matrix • Find the Product of Two Matrices • Find the Inverse of a Matrix • Solve a System of Linear Equations Using an Inverse Matrix	907
	12.5	$\begin{array}{l} \textbf{Partial Fraction Decomposition} \\ \textbf{Decompose} \ \frac{P}{Q} \ \textbf{Where} \ Q \ \textbf{Has Only Nonrepeated Linear Factors} \\ \bullet \ \textbf{Decompose} \ \frac{P}{Q} \ \textbf{Where} \ Q \ \textbf{Has Repeated Linear Factors} \ \bullet \ \textbf{Decompose} \ \frac{P}{Q} \\ \textbf{Where} \ Q \ \textbf{Has a Nonrepeated Irreducible Quadratic Factor} \ \bullet \ \textbf{Decompose} \ \frac{P}{Q} \\ \textbf{Where} \ Q \ \textbf{Has a Repeated Irreducible Quadratic Factor} \end{array}$	924
	12.6	Systems of Nonlinear Equations Solve a System of Nonlinear Equations Using Substitution • Solve a System of Nonlinear Equations Using Elimination	933
	12.7	Systems of Inequalities Graph an Inequality • Graph a System of Inequalities	942
	12.8	Linear Programming Set Up a Linear Programming Problem • Solve a Linear Programming Problem	949
		Chapter Review	957
		Chapter Test	960
		Cumulative Review	961
		Chapter Projects	962
13	Sec	quences; Induction; the Binomial Theorem	963
	13.1	Sequences List the First Several Terms of a Sequence • List the Terms of a Sequence Defined by a Recursive Formula • Use Summation Notation • Find the Sum of a Sequence	964
	13.2	Arithmetic Sequences Determine Whether a Sequence Is Arithmetic • Find a Formula for an Arithmetic Sequence • Find the Sum of an Arithmetic Sequence	974
	13.3	Geometric Sequences; Geometric Series Determine Whether a Sequence Is Geometric • Find a Formula for a Geometric Sequence • Find the Sum of a Geometric Sequence • Determine Whether a Geometric Series Converges or Diverges • Solve Annuity Problems	981

	13.4	Mathematical Induction Prove Statements Using Mathematical Induction	993
	13.5	The Binomial Theorem	997
		Evaluate $\binom{n}{j}$ • Use the Binomial Theorem	
		Chapter Review	1003
		Chapter Test	1006
		Cumulative Review	1006
		Chapter Projects	1007
14	Cou	unting and Probability	1008
	14.1	Counting Find All the Subsets of a Set • Count the Number of Elements in a Set • Solve Counting Problems Using the Multiplication Principle	1009
	14.2	Permutations and Combinations Solve Counting Problems Using Permutations Involving <i>n</i> Distinct Objects • Solve Counting Problems Using Combinations • Solve Counting Problem Using Permutations Involving <i>n</i> Nondistinct Objects	1014
	14.3	Probability Construct Probability Models • Compute Probabilities of Equally Likely Outcomes • Find Probabilities of the Union of Two Events • Use the Complement Rule to Find Probabilities	1023
		Chapter Review	1033
		Chapter Test	1035
		Cumulative Review	1036
			1030
		Chapter Projects	1036
Appendix	Gra		
Appendix		Chapter Projects	1036
Appendix	A.1	Chapter Projects phing Utilities	1036 A1
Appendix	A.1 A.2	Chapter Projects phing Utilities The Viewing Rectangle	1036 A1 A1
Appendix	A.1 A.2 A.3	Chapter Projects phing Utilities The Viewing Rectangle Using a Graphing Utility to Graph Equations Using a Graphing Utility to Locate Intercepts and	1036 A1 A1 A3
Appendix	A.1 A.2 A.3	Chapter Projects The Viewing Rectangle Using a Graphing Utility to Graph Equations Using a Graphing Utility to Locate Intercepts and Check for Symmetry	1036 A1 A1 A3 A5
Appendix	A.1 A.2 A.3 A.4 A.5	Chapter Projects The Viewing Rectangle Using a Graphing Utility to Graph Equations Using a Graphing Utility to Locate Intercepts and Check for Symmetry Using a Graphing Utility to Solve Equations	A1 A1 A3 A5 A6
Appendix	A.1 A.2 A.3 A.4 A.5 A.6	Chapter Projects The Viewing Rectangle Using a Graphing Utility to Graph Equations Using a Graphing Utility to Locate Intercepts and Check for Symmetry Using a Graphing Utility to Solve Equations Square Screens	A1 A1 A3 A5 A6 A8 A9
Appendix	A.1 A.2 A.3 A.4 A.5 A.6 A.7	Chapter Projects The Viewing Rectangle Using a Graphing Utility to Graph Equations Using a Graphing Utility to Locate Intercepts and Check for Symmetry Using a Graphing Utility to Solve Equations Square Screens Using a Graphing Utility to Graph Inequalities	A1 A1 A3 A5 A6 A8 A9
Appendix	A.1 A.2 A.3 A.4 A.5 A.6 A.7 A.8	Chapter Projects The Viewing Rectangle Using a Graphing Utility to Graph Equations Using a Graphing Utility to Locate Intercepts and Check for Symmetry Using a Graphing Utility to Solve Equations Square Screens Using a Graphing Utility to Graph Inequalities Using a Graphing Utility to Solve Systems of Linear Equations	A1 A1 A3 A5 A6 A8 A9 S A9
Appendix	A.1 A.2 A.3 A.4 A.5 A.6 A.7 A.8 A.9	Chapter Projects The Viewing Rectangle Using a Graphing Utility to Graph Equations Using a Graphing Utility to Locate Intercepts and Check for Symmetry Using a Graphing Utility to Solve Equations Square Screens Using a Graphing Utility to Graph Inequalities Using a Graphing Utility to Solve Systems of Linear Equations Using a Graphing Utility to Graph a Polar Equation	A1 A1 A3 A5 A6 A8 A9 S A9 A11
Appendix	A.1 A.2 A.3 A.4 A.5 A.6 A.7 A.8 A.9	Chapter Projects The Viewing Rectangle Using a Graphing Utility to Graph Equations Using a Graphing Utility to Locate Intercepts and Check for Symmetry Using a Graphing Utility to Solve Equations Square Screens Using a Graphing Utility to Graph Inequalities Using a Graphing Utility to Solve Systems of Linear Equations Using a Graphing Utility to Graph a Polar Equation Using a Graphing Utility to Graph Parametric Equations	A1 A1 A3 A5 A6 A8 A9 A9 A11 A11
Appendix	A.1 A.2 A.3 A.4 A.5 A.6 A.7 A.8 A.9	The Viewing Rectangle Using a Graphing Utility to Graph Equations Using a Graphing Utility to Locate Intercepts and Check for Symmetry Using a Graphing Utility to Solve Equations Square Screens Using a Graphing Utility to Graph Inequalities Using a Graphing Utility to Solve Systems of Linear Equations Using a Graphing Utility to Graph a Polar Equation Using a Graphing Utility to Graph Parametric Equations wers	A1 A1 A3 A5 A6 A8 A9 S A9 A11 A11 AN1

Three Distinct Series

Students have different goals, learning styles, and levels of preparation. Instructors have different teaching philosophies, styles, and techniques. Rather than write one series to fit all, the Sullivans have written three distinct series. All share the same goal—to develop a high level of mathematical understanding and an appreciation for the way mathematics can describe the world around us. The manner of reaching that goal, however, differs from series to series.

Flagship Series, Eleventh Edition

The Flagship Series is the most traditional in approach yet modern in its treatment of precalculus mathematics. In each text, needed review material is included, and is referenced when it is used. Graphing utility coverage is optional and can be included or excluded at the discretion of the instructor: *College Algebra, Algebra & Trigonometry, Trigonometry: A Unit Circle Approach, Precalculus.*

Enhanced with Graphing Utilities Series, Seventh Edition

This series provides a thorough integration of graphing utilities into topics, allowing students to explore mathematical concepts and encounter ideas usually studied in later courses. Many examples show solutions using algebra side-by-side with graphing techniques. Using technology, the approach to solving certain problems differs from the Flagship Series, while the emphasis on understanding concepts and building strong skills is maintained: *College Algebra*, *Algebra & Trigonometry*, *Precalculus*.

Concepts through Functions Series, Fourth Edition

This series differs from the others, utilizing a functions approach that serves as the organizing principle tying concepts together. Functions are introduced early in various formats. The approach supports the Rule of Four, which states that functions can be represented symbolically, numerically, graphically, and verbally. Each chapter introduces a new type of function and then develops all concepts pertaining to that particular function. The solutions of equations and inequalities, instead of being developed as stand-alone topics, are developed in the context of the underlying functions. Graphing utility coverage is optional and can be included or excluded at the discretion of the instructor: *College Algebra; Precalculus, with a Unit Circle Approach to Trigonometry; Precalculus, with a Right Triangle Approach to Trigonometry*.

The Flagship Series

College Algebra, Eleventh Edition

This text provides a contemporary approach to college algebra, with three chapters of review material preceding the chapters on functions. Graphing calculator usage is provided, but is optional. After completing this book, a student will be adequately prepared for trigonometry, finite mathematics, and business calculus.

Algebra & Trigonometry, Eleventh Edition

This text contains all the material in *College Algebra*, but also develops the trigonometric functions using a right triangle approach and shows how it relates to the unit circle approach. Graphing techniques are emphasized, including a thorough discussion of polar coordinates, parametric equations, and conics using polar coordinates. Vectors in the plane, sequences, induction, and the binomial theorem are also presented. Graphing calculator usage is provided, but is optional. After completing this book, a student will be adequately prepared for finite mathematics, business calculus, and engineering calculus.

Precalculus, Eleventh Edition

This text contains one review chapter before covering the traditional precalculus topics of polynomial, rational, exponential, and logarithmic functions and their graphs. The trigonometric functions are introduced using a unit circle approach and showing how it relates to the right triangle approach. Graphing techniques are emphasized, including a thorough discussion of polar coordinates, parametric equations, and conics using polar coordinates. Vectors in the plane and in space, including the dot and cross products, sequences, induction, and the binomial theorem are also presented. Graphing calculator usage is provided, but is optional. The final chapter provides an introduction to calculus, with a discussion of the limit, the derivative, and the integral of a function. After completing this book, a student will be adequately prepared for finite mathematics, business calculus, and engineering calculus.

Trigonometry: a Unit Circle Approach, Eleventh Edition

This text, designed for stand-alone courses in trigonometry, develops the trigonometric functions using a unit circle approach and shows how it relates to the right triangle approach. Vectors in the plane and in space, including the dot and cross products, are presented. Graphing techniques are emphasized, including a thorough discussion of polar coordinates, parametric equations, and conics using polar coordinates. Graphing calculator usage is provided, but is optional. After completing this book, a student will be adequately prepared for finite mathematics, business calculus, and engineering calculus.

Preface to the Instructor

s a professor of mathematics at an urban public university for 35 years, I understand the varied needs of algebra and trigonometry students. Students range from being underprepared with little mathematical background and a fear of mathematics, to being highly prepared and motivated. For some, this is their final course in mathematics. For others, it is preparation for future mathematics courses. I have written this text with both groups in mind.

A tremendous benefit of authoring a successful series is the broad-based feedback I receive from instructors. and students who have used previous editions. I am sincerely grateful for their support. Virtually every change to this edition is the result of their thoughtful comments and suggestions. I hope that I have been able to take their ideas and, building upon a successful foundation of the tenth edition, make this series an even better learning and teaching tool for students and instructors.

Features in the Eleventh Edition

A descriptive list of the many special features of Algebra & Trigonometry can be found on the endpapers in the front of this text. This list places the features in their proper context, as building blocks of an overall learning system that has been carefully crafted over the years to help students get the most out of the time they put into studying. Please take the time to review it and to discuss it with your students at the beginning of your course. My experience has been that when students use these features, they are more successful in the course.

- Updated! Retain Your Knowledge Problems These problems, which were new to the previous edition, are based on the article "To Retain New Learning, Do the Math," published in the Edurati Review. In this article, Kevin Washburn suggests that "the more students are required to recall new content or skills, the better their memory will be." The Retain Your Knowledge problems were so well received that they have been expanded in this edition. Moreover, while the focus remains to help students maintain their skills, in most sections, problems were chosen that preview skills required to succeed in subsequent sections or in calculus. These are easily identified by the calculus icon (A). All answers to Retain Your Knowledge problems are given in the back of the text and all are assignable in MyLab Math.
- Guided Lecture Notes Ideal for online, emporium/ redesign courses, inverted classrooms, or traditional lecture classrooms. These lecture notes help students take thorough, organized, and understandable notes as they watch the Author in Action videos. They ask students to complete definitions, procedures, and examples based on the content of the videos and text. In addition, experience suggests that students learn by doing and understanding the why/how of the concept or property. Therefore, many

sections will have an exploration activity to motivate student learning. These explorations introduce the topic and/or connect it to either a real-world application or a previous section. For example, when the vertical-line test is discussed in Section 3.2, after the theorem statement, the notes ask the students to explain why the vertical-line test works by using the definition of a function. This challenge helps students process the information at a higher level of understanding.

- **Illustrations** Many of the figures have captions to help connect the illustrations to the explanations in the body of the text.
- Graphing Utility Screen Captures In several instances we have added Desmos screen captures along with the TI-84 Plus C screen captures. These updated screen captures provide alternate ways of visualizing concepts and making connections between equations, data and graphs in full color.
- Chapter Projects, which apply the concepts of each chapter to a real-world situation, have been enhanced to give students an up-to-the-minute experience. Many of these projects are new requiring the student to research information online in order to solve problems.
- Exercise Sets The exercises in the text have been reviewed and analyzed some have been removed, and new ones have been added. All time-sensitive problems have been updated to the most recent information available. The problem sets remain classified according to purpose.

The 'Are You Prepared?' problems have been improved to better serve their purpose as a just-in-time review of concepts that the student will need to apply in the upcoming section.

The *Concepts and Vocabulary* problems have been expanded to cover each objective of the section. These multiple-choice, fill-in-the-blank, and True/False exercises have been written to also serve as reading quizzes.

Skill Building problems develop the student's computational skills with a large selection of exercises that are directly related to the objectives of the section. **Mixed Practice** problems offer a comprehensive assessment of skills that relate to more than one objective. Often these require skills learned earlier in the course.

Applications and Extensions problems have been updated. Further, many new application-type exercises have been added, especially ones involving information and data drawn from sources the student will recognize, to improve relevance and timeliness.

At the end of Applications and Extensions, we have a collection of one or more *Challenge Problems*. These problems, as the title suggests, are intended to be thought-provoking, requiring some ingenuity to solve. They can be used for group work or to challenge students. At the end of the Annotated Instructor's

Edition and in the online Instructor's Solutions Manual, we have provided solutions to all these problems.

The *Explaining Concepts: Discussion and Writing* exercises provide opportunity for classroom discussion and group projects.

Updated! *Retain Your Knowledge* has been improved and expanded. The problems are based on material learned earlier in the course. They serve to keep information that has already been learned "fresh" in the mind of the student. Answers to all these problems appear in the Student Edition.

Need to Review? These margin notes provide a just-in-time reminder of a concept needed now, but covered in an earlier section of the book. Each note includes a reference to the chapter, section and page where the concept was originally discussed.

Content Changes to the 11th edition

- Challenge Problems have been added in most sections at the end of the Application and Extensions exercises. Challenge Problems are intended to be thought-provoking problems that require some ingenuity to solve. They can be used to challenge students or for group work. Solutions to Challenge Problems are at available in the Annotated Instructor's Edition and the online Instructors Solutions Manual.
- **Need to Review?** These margin notes provide a just-in-time review for a concept needed now, but covered in an earlier section of the book. Each note is back-referenced to the chapter, section and page where the concept was originally discussed.
- Additional Retain Your Knowledge exercises, whose purpose is to keep learned material fresh in a student's mind, have been added to each section. Many of these new problems preview skills required for calculus or for concepts needed in subsequent sections.
- **Desmos** screen captures have been added throughout the text. This is done to recognize that graphing technology expands beyond graphing calculators.
- Examples and exercises throughout the text have been augmented to reflect a broader selection of STEM applications.
- Concepts and Vocabulary exercises have been expanded to cover each objective of a section.
- Skill building exercises have been expanded to assess a wider range of difficulty.
- Applied problems and those based on real data have been updated where appropriate.

Chanter R

- Section R.8 Objective 3 now includes rationalizing the numerator
- NEW Example 6 Rationalizing Numerators
- Problems 69-76 provide practice.
- Section R.8 Exercises now include more practice in simplifying radicals

Chapter 1

• NEW Section 1.2 Objective 2 Solve a Quadratic Equation Using the Square Root Method.

Chapter 2

- NEW Section 2.2 Example 9 Testing an Equation for Symmetry
- Section 2.3 has been reorganized to treat the slope-intercept form of the equation of a line before finding an equation of a line using two points.

Chapter 3

- NEW Section 3.1 Objective 1 Describe a Relation
- NEW Section 3.2 Example 4 Expending Energy
- NEW Section 3.4 Example 4 Analyzing a Piecewise-defined Function
- NEW Example 1 Describing a Relation demonstrates using the Rule of Four to express a relation numerically, as a mapping, and graphically given a verbal description.

Chapter 4

- Section 4.3 introduces the concept of concavity for a quadratic function
- NEW Section 4.3 Example 3 Graphing a Quadratic Function Using Its Vertex, Axis, and Intercepts
- Section 4.3 Example 8 Analyzing the Motion of a Projectile (formerly in Section 4.4)
- NEW Section 4.4 Example 4 Fitting a Quadratic Function to Data

Chapter 5

- Section 5.1 has been revised and split into two sections:
 - 5.1 Polynomial Functions
 - 5.2 Graphing Polynomial Functions; Models
- NEW Section 5.2 Example 2 Graphing a Polynomial Function (a 4th degree polynomial function)

Chapter 6

• Section 6.2 now finds and verifies inverse functions analytically and graphically

Chapter 7

- NEW Section 7.1 Example 6 Field Width of a Digital Lens Reflex Camera Lens
- NEW Section 7.5 Example 5 Using Symmetry to Find Exact Values of Trigonometric Functions
- Section 7.6 and 7.7 were reorganized for increased clarity.

Chapter 8

• Sections 8.1 and 8.2 were reorganized for increased clarity.

Chapter 10

- Section 10.3 The complex plane; DeMoivre's Theorem, was rewritten to support the exponential form of a complex number.
 - Euler's Formula is introduced to express a complex number in exponential form

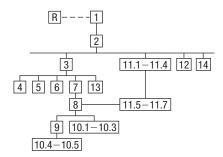
- The exponential form of a complex number is used to compute products and quotients.
- DeMoivre's Theorem is expressed using the exponential form of a complex number.
- The exponential form is used to find complex roots

Chapter 12

• NEW Section 12.5 Example 1 Identifying Proper and Improper Rational Expressions

Using the Eleventh Edition Effectively with Your Syllabus

To meet the varied needs of diverse syllabi, this text contains more content than is likely to be covered in an *Algebra & Trigonometry* course. As the chart illustrates, this text has been organized with flexibility of use in mind. Within a given chapter, certain sections are optional (see the details that follow the figure below) and can be omitted without loss of continuity.



Chapter R Review

This chapter consists of review material. It may be used as the first part of the course or later as a just-in-time review when the content is required. Specific references to this chapter occur throughout the text to assist in the review process.

Chapter 1 Equations and Inequalities

Primarily a review of Intermediate Algebra topics, this material is a prerequisite for later topics. The coverage of complex numbers and quadratic equations with a negative discriminant is optional and may be postponed or skipped entirely without loss of continuity.

Acknowledgments

Textbooks are written by authors, but evolve from an idea to final form through the efforts of many people. It was Don Dellen who first suggested this text and series to me. Don is remembered for his extensive contributions to publishing and mathematics.

Thanks are due to the following people for their assistance and encouragement to the preparation of this edition:

• From Pearson Education: Anne Kelly for her substantial contributions, ideas, and enthusiasm; Dawn Murrin,

Chapter 2 Graphs

This chapter lays the foundation for functions. Section 2.5 is optional.

Chapter 3 Functions and Their Graphs

Perhaps the most important chapter. Section 3.6 is optional.

Chapter 4 Linear and Quadratic Functions

Topic selection depends on your syllabus. Sections 4.2 and 4.4 may be omitted without loss of continuity.

Chapter 5 Polynomial and Rational Functions

Topic selection depends on your syllabus.

Chapter 6 Exponential and Logarithmic Functions

Sections 6.1–6.6 follow in sequence. Sections 6.7, 6.8, and 6.9 are optional.

Chapter 7 Trigonometric Functions

Section 7.8 may be omitted in a brief course.

Chapter 8 Analytic Trigonometry

Sections 8.2, 8.6, and 8.8 may be omitted in a brief course.

Chapter 9 Applications of Trigonometric Functions

Sections 9.4 and 9.5 may be omitted in a brief course.

Chapter 10 Polar Coordinates; Vectors

Sections 10.1–10.3 and Sections 10.4–10.5 are independent and may be covered separately.

Chapter 11 Analytic Geometry

Sections 11.1–11.4 follow in sequence. Sections 11.5, 11.6, and 11.7 are independent of each other, but each requires Sections 11.1–11.4.

Chapter 12 Systems of Equations and Inequalities

Sections 12.2–12.7 may be covered in any order, but each requires Section 12.1. Section 12.8 requires Section 12.7.

Chapter 13 Sequences; Induction; The Binomial Theorem

There are three independent parts: Sections 13.1–13.3; Section 13.4; and Section 13.5.

Chapter 14 Counting and Probability

The sections follow in sequence.

for her unmatched talent at getting the details right; Joseph Colella for always getting the reviews and pages to me on time; Peggy McMahon for directing the always difficult production process; Rose Kernan for handling liaison between the compositor and author; Peggy Lucas and Stacey Sveum for their genuine interest in marketing this text. Marcia Horton for her continued support and genuine interest; Paul Corey for his leadership and commitment to excellence; and the Pearson Sales team, for their continued confidence and personal support of Sullivan texts.

 Accuracy checkers: C. Brad Davis who read the entire manuscript and accuracy checked answers. His attention to detail is amazing; Timothy Britt, for creating the Solutions Manuals; and Kathleen Miranda and Pamela Trim for accuracy checking answers. Finally, I offer my grateful thanks to the dedicated users and reviewers of my texts, whose collective insights form the backbone of each textbook revision.

James Africh, College of DuPage Steve Agronsky, Cal Poly State University Gererdo Aladro, Florida International University

Grant Alexander, Joliet Junior College Dave Anderson, South Suburban College Wes Anderson, Northwest Vista College Richard Andrews, Florida A&M University Joby Milo Anthony, University of Central Florida

James E. Arnold, University of Wisconsin-Milwaukee

Adel Arshaghi, Center for Educational Merit Carolyn Autray, University of West Georgia Agnes Azzolino, Middlesex County College Wilson P. Banks, Illinois State University Sudeshna Basu, Howard University Timothy Bayer, Virginia Western CC Dale R. Bedgood, East Texas State University Beth Beno, South Suburban College Carolyn Bernath, Tallahassee Community College

Rebecca Berthiaume, Edison State College William H. Beyer, University of Akron Annette Blackwelder, Florida State University Richelle Blair, Lakeland Community College Kevin Bodden, Lewis and Clark College Jeffrey Boerner, University of Wisconsin-Stout Connie Booker, Owensboro Community and Technical College

Barry Booten, Florida Atlantic University Laurie Boudreaux, Nicholls State University Larry Bouldin, Roane State Community College

Bob Bradshaw, Ohlone College Trudy Bratten, Grossmont College Tim Bremer, Broome Community College Tim Britt, Jackson State Community College Holly Broesamle, Oakland CC-Auburn Hills Michael Brook, University of Delaware Timothy Brown, Central Washington University

Joanne Brunner, Joliet Junior College Warren Burch, Brevard Community College Mary Butler, Lincoln Public Schools Melanie Butler, West Virginia University Jim Butterbach, Joliet Junior College Roberto Cabezas, Miami Dade College William J. Cable, University of

Wisconsin-Stevens Point Lois Calamia, Brookdale Community College Jim Campbell, Lincoln Public Schools Roger Carlsen, Moraine Valley Community College

Elena Catoiu, Joliet Junior College Mathews Chakkanakuzhi, Palomar College Tim Chappell, Penn Valley Community College

John Collado, South Suburban College Amy Collins, Northwest Vista College Alicia Collins, Mesa Community College Nelson Collins, Joliet Junior College Rebecca Connell, Troy University Jim Cooper, Joliet Junior College Denise Corbett, East Carolina University Carlos C. Corona, San Antonio College Theodore C. Coskey, South Seattle

Community College Rebecca Connell, Troy University Donna Costello, Plano Senior High School Rebecca Courter, Pasadena City College Garrett Cox, The University of Texas at San Antonio

Paul Crittenden, University of Nebraska at Lincoln

John Davenport, East Texas State University Faye Dang, Joliet Junior College Antonio David, Del Mar College Stephanie Deacon, Liberty University Duane E. Deal, Ball State University Jerry DeGroot, Purdue North Central Timothy Deis, University of Wisconsin-Platteville

Joanna DelMonaco, Middlesex Community College

Vivian Dennis, Eastfield College Deborah Dillon, R. L. Turner High School Guesna Dohrman, Tallahassee Community College

Cheryl Doolittle, Iowa State University Karen R. Dougan, University of Florida Jerrett Dumouchel, Florida Community College at Jacksonville

Conlege at Jacksonvine
Louise Dyson, Clark College
Paul D. East, Lexington Community College
Don Edmondson, University of Texas-Austin
Erica Egizio, Joliet Junior College
Jason Eltrevoog, Joliet Junior College
Christopher Ennis, University of Minnesota
Kathy Eppler, Salt Lake Community College
Ralph Esparza, Jr., Richland College
Garret J. Etgen, University of Houston
Scott Fallstrom, Shoreline Community College
Pete Falzone, Pensacola Junior College
Arash Farahmand, Skyline College
Said Fariabli, San Antonio College
W.A. Ferguson, University of Illinois-Urbana/
Champaign

Champaign
Iris B. Fetta, Clemson University
Mason Flake, student at Edison Community

College
Timothy W. Flood, Pittsburg State University
Robert Frank Westmoreland County

Robert Frank, Westmoreland County Community College Merle Friel, Humboldt State University

Richard A. Fritz, Moraine Valley
Community College

Dewey Furness, Ricks College Mary Jule Gabiou, North Idaho College Randy Gallaher, Lewis and Clark College Tina Garn, University of Arizona Dawit Getachew, Chicago State University Wayne Gibson, Rancho Santiago College Loran W. Gierhart, University of Texas at San

Antonio and Palo Alto College Robert Gill, University of Minnesota Duluth Nina Girard, University of Pittsburgh at Johnstown

Sudhir Kumar Goel, Valdosta State University Adrienne Goldstein, Miami Dade College, Kendall Campus

Joan Goliday, Sante Fe Community College Lourdes Gonzalez, Miami Dade College, Kendall Campus

Frederic Gooding, Goucher College Donald Goral, Northern Virginia Community College

Sue Graupner, Lincoln Public Schools Mary Beth Grayson, Liberty University Jennifer L. Grimsley, University of Charleston Ken Gurganus, University of North Carolina Igor Halfin, University of Texas-San Antonio James E. Hall, University of Wisconsin-Madison

Judy Hall, West Virginia University Edward R. Hancock, DeVry Institute of Technology

Julia Hassett, DeVry Institute, Dupage Christopher Hay-Jahans, University of South Dakota

Michah Heibel, Lincoln Public Schools LaRae Helliwell, San Jose City College Celeste Hernandez, Richland College Gloria P. Hernandez, Louisiana State University at Eunice

Brother Herron, Brother Rice High School Robert Hoburg, Western Connecticut State University

Lynda Hollingsworth, Northwest Missouri State University

Deltrye Holt, Augusta State University Charla Holzbog, Denison High School Lee Hruby, Naperville North High School Miles Hubbard, St. Cloud State University Kim Hughes, California State College-San Bernardino

Stanislav, Jabuka, University of Nevada, Reno Ron Jamison, Brigham Young University Richard A. Jensen, Manatee Community College

Glenn Johnson, Middlesex Community College

Sandra G. Johnson, St. Cloud State University Tuesday Johnson, New Mexico State University Susitha Karunaratne, Purdue University North Central

Moana H. Karsteter, Tallahassee Community College

Donna Katula, Joliet Junior College Arthur Kaufman, College of Staten Island Thomas Kearns, North Kentucky University Jack Keating, Massasoit Community College Shelia Kellenbarger, Lincoln Public Schools Rachael Kenney, North Carolina State University

Penelope Kirby, Florida State University John B. Klassen, North Idaho College Debra Kopcso, Louisiana State University Lynne Kowski, Raritan Valley Community College

Yelena Kravchuk, University of Alabama at Birmingham

Ray S. Kuan, Skyline College Keith Kuchar, Manatee Community College Tor Kwembe, Chicago State University Linda J. Kyle, Tarrant Country Jr. College H.E. Lacey, Texas A & M University Darren Lacoste, Valencia College-West Campus

Harriet Lamm, Coastal Bend College
James Lapp, Fort Lewis College
Matt Larson, Lincoln Public Schools
Christopher Lattin, Oakton Community College
Julia Ledet, Lousiana State University
Wayne Lee, St. Phillips CC
Adele LeGere, Oakton Community College
Kevin Leith, University of Houston
JoAnn Lewin, Edison College
Jeff Lewis, Johnson County Community
College

Janice C. Lyon, Tallahassee Community College

Jean McArthur, Joliet Junior College Virginia McCarthy, Iowa State University Karla McCavit, Albion College Michael McClendon, University of Central Oklahoma

Tom McCollow, DeVry Institute of Technology

Marilyn McCollum, North Carolina State University

Jill McGowan, Howard University
Will McGowant, Howard University
Angela McNulty, Joliet Junior College
Lisa Meads, College of the Albemarle
Laurence Maher, North Texas State University
Jay A. Malmstrom, Oklahoma City
Community College

Rebecca Mann, Apollo High School Lynn Marecek, Santa Ana College Sherry Martina, Naperville North High School Ruby Martinez, San Antonio College Alec Matheson, Lamar University Nancy Matthews, University of Oklahoma James Maxwell, Oklahoma State

University-Stillwater
Marsha May, Midwestern State University
James McLaughlin, West Chester University
Judy Meckley, Joliet Junior College
David Meel, Bowling Green State University
Carolyn Meitler, Concordia University
Samia Metwali, Erie Community College
Rich Meyers, Joliet Junior College
Eldon Miller, University of Mississippi
James Miller, West Virginia University
Michael Miller, Iowa State University
Kathleen Miranda, SUNY at Old Westbury
Chris Mirbaha, The Community College of
Baltimore County

Val Mohanakumar, Hillsborough Community College

Thomas Monaghan, Naperville North High School

Miguel Montanez, Miami Dade College, Wolfson Campus

Maria Montoya, Our Lady of the Lake University

Susan Moosai, Florida Atlantic University
Craig Morse, Naperville North High School
Samad Mortabit, Metropolitan State University
Pat Mower, Washburn University
Tammy Muhs, University of Central Florida
A. Muhundan, Manatee Community College
Jane Murphy, Middlesex Community College
Richard Nadel, Florida International University
Gabriel Nagy, Kansas State University
Bill Naegele, South Suburban College
Karla Neal, Lousiana State University
Lawrence E. Newman, Holyoke Community
College

Dwight Newsome, Pasco-Hernando Community College Denise Nunley, Maricopa Community Colleges James Nymann, University of Texas-El Paso Mark Omodt, Anoka-Ramsey Community College Seth F. Oppenheimer, Mississippi State University

Leticia Oropesa, University of Miami
Linda Padilla, Joliet Junior College
Sanja Pantic, University of Illinois at Chicago
E. James Peake, Iowa State University
Kelly Pearson, Murray State University
Dashamir Petrela, Florida Atlantic University
Philip Pina, Florida Atlantic University
Charlotte Pisors, Baylor University
Michael Prophet, University of Northern Iowa
Laura Pyzdrowski, West Virginia University
Carrie Quesnell, Weber State University
Neal C. Raber, University of Akron
Thomas Radin, San Joaquin Delta College
Aibeng Serene Radulovic, Florida Atlantic
University

Ken A. Rager, Metropolitan State College Traci Reed, St. Johns River State College Kenneth D. Reeves, San Antonio College Elsi Reinhardt, Truckee Meadows Community College

Jose Remesar, Miami Dade College, Wolfson Campus

Jane Ringwald, Iowa State University Douglas F. Robertson, University of Minnesota, MPLS

Stephen Rodi, Austin Community College William Rogge, Lincoln Northeast High School Howard L. Rolf, Baylor University Mike Rosenthal, Florida International University

Phoebe Rouse, Lousiana State University Edward Rozema, University of Tennessee at Chattanooga

Dennis C. Runde, Manatee Community College

Paul Runnion, Missouri University of Science and Technology

Amit Saini, University of Nevada-Reno Laura Salazar, Northwest Vista College Alan Saleski, Loyola University of Chicago Susan Sandmeyer, Jamestown Community College

Brenda Santistevan, Salt Lake Community College

Linda Schmidt, Greenville Technical College Ingrid Scott, Montgomery College A.K. Shamma, University of West Florida Zachery Sharon, University of Texas at San Antonio

Joshua Shelor, Virginia Western CC Martin Sherry, Lower Columbia College Carmen Shershin, Florida International University

Tatrana Shubin, San Jose State University Anita Sikes, Delgado Community College Timothy Sipka, Alma College Charlotte Smedberg, University of Tampa Lori Smellegar, Manatee Community College Gayle Smith, Loyola Blakefield Cindy Soderstrom, Salt Lake Community College

Leslie Soltis, Mercyhurst College John Spellman, Southwest Texas State University Karen Spike, University of North Carolina Rajalakshmi Sriram, Okaloosa-Walton Community College

Katrina Staley, North Carolina Agricultural and Technical State University Becky Stamper, Western Kentucky University Judy Staver, Florida Community College-South

Robin Steinberg, Pima Community College Neil Stephens, Hinsdale South High School Sonya Stephens, Florida A&M Univeristy Patrick Stevens, Joliet Junior College John Sumner, University of Tampa Matthew TenHuisen, University of North Carolina, Wilmington

Christopher Terry, Augusta State University Diane Tesar, South Suburban College Tommy Thompson, Brookhaven College Martha K. Tietze, Shawnee Mission Northwest High School

Richard J. Tondra, Iowa State University Florentina Tone, University of West Florida Suzanne Topp, Salt Lake Community College Marilyn Toscano, University of Wisconsin, Superior

Marvel Townsend, University of Florida Jim Trudnowski, Carroll College David Tseng, Miami Dade College, Kendall Campus

Robert Tuskey, Joliet Junior College Mihaela Vajiac, Chapman University-Orange Julia Varbalow, Thomas Nelson Community College-Leesville

Richard G. Vinson, University of South Alabama

Jorge Viola-Prioli, Florida Atlantic University Mary Voxman, University of Idaho Jennifer Walsh, Daytona Beach Community College

Donna Wandke, Naperville North High School Timothy L.Warkentin, Cloud County Community College

Melissa J. Watts, Virginia State University Hayat Weiss, Middlesex Community College Kathryn Wetzel, Amarillo College Darlene Whitkenack, Northern Illinois University

Suzanne Williams, Central Piedmont Community College

Larissa Williamson, University of Florida Christine Wilson, West Virginia University Brad Wind, Florida International University Anna Wiodarczyk, Florida International University

Mary Wolyniak, Broome Community College

Canton Woods, Auburn University
Tamara S. Worner, Wayne State College
Terri Wright, New Hampshire Community
Technical College, Manchester

Rob Wylie, Carl Albert State College Aletheia Zambesi, University of West Florida George Zazi, Chicago State University Loris Zucca, Lone Star College-Kingwood Steve Zuro, Joliet Junior College

Michael Sullivan



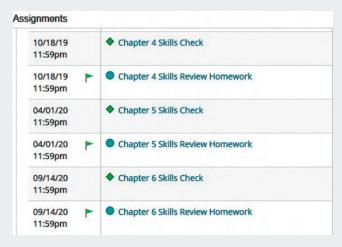
Get the Most Out of MyLab Mathimil

Math courses are continuously evolving to help today's students succeed. It's more challenging than ever to support students with a wide range of backgrounds, learner styles, and math anxieties. The flexibility to build a course that fits instructors' individual course formats—with a variety of content options and multimedia resources all in one place—has made MyLab Math the market-leading solution for teaching and learning mathematics since its inception.

Preparedness

One of the biggest challenges in College Algebra, Trigonometry, and Precalculus is making sure students are adequately prepared with prerequisite knowledge. For a student, having the essential algebra skills upfront in this course can dramatically increase success.

 MyLab Math with Integrated Review can be used in corequisite courses, or simply to help students who enter without a full understanding of prerequisite skills and concepts. Integrated Review provides videos on review topics with a corresponding worksheet, along with premade, assignable skills-check quizzes and personalized review homework assignments. Integrated Review is now available within all Sullivan 11th Edition MyLab Math courses.





Resources for Success

MyLab Math Online Course for Algebra & Trigonometry,

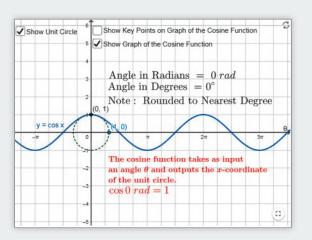
11th Edition by Michael Sullivan (access code required)

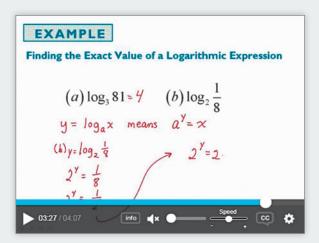
MyLab™ Math is tightly integrated with each author's style, offering a range of author-created multimedia resources, so your students have a consistent experience.

Video Program and Resources

Author in Action Videos are actual classroom lectures by Michael Sullivan III with fully worked-out examples.

- **Video assessment** questions are available to assign in MyLab Math for key videos.
- Updated! The corresponding Guided Lecture Notes assist students in taking thorough, organized, and understandable notes while watching Author in Action videos.





Guided Visualizations

New! Guided Visualizations, created in GeoGebra by Michael Sullivan III, bring mathematical concepts to life, helping students visualize the concept through directed exploration and purposeful manipulation. Assignable in MyLab Math with assessment questions to check students' conceptual understanding.

Retain Your Knowledge Exercises

Updated! Retain Your Knowledge Exercises, assignable in MyLab Math, improve students' recall of concepts learned earlier in the course. New for the 11th Edition, additional exercises will be included that will have an emphasis on content that students will build upon in the immediate upcoming section.

```
Retain Your Knowledge

Problems 154-162 are based on material learned earlier in the course. The purpose of these problems is to keep the material fresh in your mind so that you are better prepared for the final exam.

154. Simplify \left(\frac{x^2y^{-3}}{4y^2}\right)^2. Assume x \neq 0 and y \neq 0. Express the answer so that all exponents are positive. x^4y^{16}
155. The lengths of the legs of a right triangle are a = 8 and b = 15. Find the hypotenuse. 17
156. Solve the equation: (x - 3)^2 + 25 = 49
157. Solve (2x - 5)^2 + 7 > (10. Express the answer using set notation or interval notation. Graph the solution set.

158. Determine the domain of the variable x in the expression:

\sqrt{8 - \frac{2}{3}x} \quad (-\infty, 12]
160. Multiply and simplify the result.

161. Rationalize the denominator:

\frac{\sqrt{x + 1} + \sqrt{x}}{\sqrt{x + 1} - \sqrt{x}} = 2x + 1 + 2\sqrt{x(x + 1)}
162. Solve: x - 5\sqrt{x} + 6 = 0 (4, 9)
```

Pearson MyLab

Resources for Success

Instructor Resources

Online resources can be downloaded from www.pearson.com, or hardcopy resources can be ordered from your sales representative.

Annotated Instructor's Edition Algebra & Trigonometry, 11th Edition ISBN – 0135190541 / 9780135190548

Shorter answers are on the page beside the exercises. Longer answers are in the back of the text.

Instructor's Solutions Manual

ISBN – 0135189322 / 9780135189320 Includes fully worked solutions to all exercises in the text.

Learning Catalytics Question Library

Questions written by Michael Sullivan III are available within MyLab Math to deliver through Learning Catalytics to engage students in your course.

Powerpoint® Lecture Slides

Fully editable slides correlate to the textbook.

Mini Lecture Notes

Includes additional examples and helpful teaching tips, by section.

Testgen®

TestGen (www.pearsoned.com/testgen) enables instructors to build, edit, print, and administer tests using a computerized bank of questions developed to cover all the objectives of the text.

Online Chapter Projects

Additional projects that give students an opportunity to apply what they learned in the chapter.

Student Resources

Additional resources to enhance student success.

Lecture Video

Author in Action videos are actual classroom lectures with fully worked out examples presented by Michael Sullivan, III. All video is assignable within MyLab Math.

Chapter Test Prep Videos

Students can watch instructors work through step-by-step solutions to all chapter test exercises from the text. These are available in MyLab Math and on YouTube.

Student's Solutions Manual

ISBN - 013518925X / 9780135189252 Provides detailed worked-out solutions to odd-numbered exercises.

Guided Lecture Notes

ISBN - 0135189314 / 9780135189313

These lecture notes assist students in taking thorough, organized, and understandable notes while watching Author in Action videos. Students actively participate in learning the how/why of important concepts through explorations and activities. The Guided Lecture Notes are available as PDF's and customizable Word files in MyLab Math. They can also be packaged with the text and the MyLab Math access code.

Algebra Review

ISBN: 0131480065 / 9780131480063

Four printed chapters of Intermediate Algebra review available. Perfect for a corequisite course or for individual review.

Applications Index



Calculus, 543, 554, 565, 593, 612, 700, 718, 749, 773, 787

absolute maximum/minimum in, 233
area under a curve, 267, 634, 834, 848, 924
average rate of change in, 236, 353, 473,
565, 578, 600, 635, 640, 651, 659, 710,
795, 811, 861, 882, 974
carrying a ladder around a corner, 600,
649
composite functions in, 419
concavity test, 311, 956
critical numbers, 974
difference quotient in, 210, 217, 267, 324,
346, 451, 473, 490, 531, 554, 670, 821,
861, 941

discontinuous functions, 379 e^x in, 443, 973

expression as single quotient in, 77 expressions with rational exponents in, 77 factoring in, 53, 57, 80, 465, 634, 882, 956 functions approximated by polynomial functions in, 353

increasing/decreasing functions in, 231, 311, 346, 578, 848, 949

Intermediate Value Theorem, 396, 949 local maxima/minima in, 233, 291, 501 maximizing projectile range, 676, 681 maximizing rain gutter construction, 681 partial fraction decomposition, 980, 997, 1014, 1023

perpendicular lines, 907, 932 quadratic equations in, 99–100 radians in, 520

rationalizing numerators, 907 reducing expression to lowest

terms in, 71 secant line in, 236, 291, 490, 651 second derivative, 1014 Simpson's rule, 320

Snell's Law of Refraction, 650 tangent line, 542, 723, 733, 764 trigonometric expressions and functions, 638, 648, 658, 672, 674–675, 679, 682,

685, 687, 811, 834, 997

Acoustics

amplifying sound, 512 loudness of sound, 463, 514 loudspeaker, 732 sonic boom, 833 tuning fork, 732, 733 whispering galleries, 817–818

Aerodynamics

modeling aircraft motion, 799

Aeronautics

fighter jet design, 722

Agriculture

farm management, 955 farm workers in U.S., 500 field enclosure, 940 grazing area for cow, 723 milk production, 507 minimizing cost, 955 removing stump, 786–787 watering a field, 102

Air travel

bearing of aircraft, 698 distance between two planes, 269 frequent flyer miles, 708 holding pattern, 592, 649 parking at O'Hare International Airport, 251 revising a flight plan, 715 sonic boom, 833 speed and direction of aircraft, 781, 785

Archaeology

age of ancient tools, 493–494 age of fossil, 499 age of tree, 499 date of prehistoric man's death, 513

Architecture

brick staircase, 980, 1005
Burj Khalifa building, 31
Flatiron Building, 722
floor design, 978, 1005
football stadium seating, 979
mosaic design, 980, 1005
Norman window, 37, 318
One World Trade Center, 553
parabolic arch, 318
racetrack design, 820
special window, 318, 326
stadium construction, 980
vertically circular building, 190
window design, 318
window dimensions, 102

Area. See also Geometry

of Bermuda Triangle, 722 under a curve, 634 of isosceles triangle, 681 of portion of rectangle outside of circle, 530 of sector of circle, 525, 528 of segment of circle, 735 of sidewalk, 543 for tethered dog to roam, 530 of windshield wiper sweep, 528

Art

fine decorative pieces, 553 framing a painting, 146

Astronomy

angle of elevation of Sun, 697 distance from Earth to its moon, 29 distances of planets from Sun, 973 Halley's comet, 848 International Space Station (ISS), 861 light-year, 29 planetary orbits Earth, 820 elliptical, 820 Jupiter, 820 Mars, 820 Mercury, 848 Pluto, 820

Aviation

modeling aircraft motion, 799 orbital launches, 879

Biology

alcohol and driving, 459, 464
bacterial growth, 492–493, 506 *E-coli*, 240, 282
blood types, 1013
bone length, 326–327
cricket chirp rate and temperature, 319
healing of wounds, 449, 463
lung volume, 577
maternal age versus Down syndrome, 297
muscle force, 786
yeast biomass as function of time, 505

Business

advertising, 183, 298, 327 automobile production, 421, 895 blending coffee, 141 candy bar size, 103 checkout lines, 1032 clothing store, 1035 commissions, 326 cookie orders, 960 copying machines, 146 of can, 375, 378 of commodity, 421 of manufacturing, 29, 141, 386, 948 marginal, 311, 326 minimizing, 326, 955, 960 of printing, 350-351 of production, 240, 421, 922, 960 of transporting goods, 252 cost equation, 182, 195 cost function, 290 customer wait times, 377 demand for candy, 196 demand equation, 326, 412 depreciation, 414, 464

discount pricing, 91, 92, 422 drive-thru rate at Burger King, 445 at Citibank, 449, 463 at McDonald's, 449-450 equipment depreciation, 990 expense computation, 142 farm workers in U.S., 500 inventory management, 272 Jiffy Lube's car arrival rate, 449, 463 managing a meat market, 955 milk production, 507 mixing candy, 141 mixing nuts, 141 orange juice production, 895 precision ball bearings, 29 presale orders, 880 price markup, 91 product design, 956 production scheduling, 955 product promotion, 183 profit, 922 maximizing, 953-954, 955-956 profit function, 218 rate of return on, 488 restaurant management, 880 revenue, 141, 311, 324, 327, 506 advertising, 508 airline, 956 of clothing store, 912 daily, 311 from digital music, 266 from football seating, 991 maximizing, 311, 317–318 monthly, 311 theater, 881 revenue equation, 195 RV rental, 327 salary, 422, 980 gross, 217 increases in, 990, 1005 sales commission on, 128 of movie theater ticket, 868, 873, 879 net, 157 salvage value, 513 straight-line depreciation, 285-286, 289 supply and demand, 286-287, 289 tax, 386 theater attendance, 92 toy truck manufacturing, 948 transporting goods, 949 truck rentals, 182 unemployment, 1035 wages of car salesperson, 182 hourly, 89, 91

Carpentry. See also Construction pitch, 184

Chemistry, 91

alpha particles, 833 decomposition reactions, 500

drug concentration, 377
gas laws, 196
mixing acids, 146
pH, 462
purity of gold, 142
radioactive decay, 499, 506–507, 513,
514, 956
radioactivity from Chernobyl, 500
salt solutions, 142, 143, 146
self-catalytic chemical reaction, 311
sugar molecules, 142
volume of gas, 128

Combinatorics

airport codes, 1015 binary codes, 1035 birthday permutations, 1017, 1022, 1029, 1033, 1035 blouses and skirts combinations, 1013 book arrangements, 1022 box stacking, 1021 code formation, 1021 combination locks, 1022 committee formation, 1019, 1021, 1022, 1035 Senate committees, 1022 flag arrangement, 1020, 1035 gender composition of children in family, 1026 letter codes, 1015–1016 license plate possibilities, 1022, 1035 lining up people, 1016, 1021 number formation, 1013, 1021, 1022, 1035 objects selection, 1022 passwords, 1022 seating arrangements, 1035 shirts and ties combinations, 1013 telephone numbers, 1035 two-symbol codewords, 1012 word formation, 1020, 1022, 1035

Communications

data plan, 202, 227, 278–279 fake news, 133 installing cable TV, 271 phone charges, 289 radar detection, 749 satellite dish, 807–808, 810 social networking, 501, 507 spreading of rumors, 449, 463 surveillance satellites, 699 tablet service, 251 texting speed, 378 Touch-Tone phones, 686

Computers and computing

comparing tablets, 103 graphics, 787, 923 households owning computers, 500 Internet searches, 112 laser printers, 142 three-click rule, 923 website design, 923 website map, 923 Word users, 500

Construction

of border around a garden, 103 of border around a pool, 103 of box, 99-100, 102-103, 940 closed, 276 open, 272 of brick staircase, 1005 of can, 411 of coffee can, 143 of cylindrical tube, 940 of enclosures around garden, 142 around pond, 142 maximizing area of, 314-315, 318, 326 of fencing, 314-315, 318, 326, 940 minimum cost for, 377 of flashlight, 810 of headlight, 810 of highway, 552, 709, 735 installing cable TV, 271 painting a room, 601 patio dimensions, 103 pitch of roof, 699 of rain gutter, 318, 547, 681 of ramp, 708 access ramp, 183 of rectangular field enclosure, 318 of stadium, 318, 980 of steel drum, 378 of swimming pool, 37, 38 of swing set, 717 of tent, 722 TV dish, 810 vent pipe installation, 820 weld inspection, 541

Cryptography

matrices in, 923

Decorating

Christmas tree, 32

Demographics

birth rate
age of mother and, 320
of unmarried women, 311
diversity index, 462
living at home, 103
marital status, 1014
mosquito colony growth, 499
population. See Population
rabbit colony growth, 972

Design

of awning, 709 of box with minimum surface area, 378 of fine decorative pieces, 553 of Little League Field, 530 of water sprinkler, 528

Direction

of aircraft, 781, 785 compass heading, 785 for crossing a river, 785 of fireworks display, 832 of lightning strikes, 832 of motorboat, 785 of swimmer, 798

Distance Bermuda Triangle, 38 bicycle riding, 228 from Chicago to Honolulu, 634 circumference of Earth, 529 between Earth and Mercury, 709 between Earth and Venus, 710 from Earth to a star, 698 of explosion, 833 height of aircraft, 708, 709 of bouncing ball, 990, 1005 of bridge, 708 of building, 698 of cloud, 548-549 of CN Tower, 552 of Eiffel Tower, 552 of embankment, 698 of Ferris Wheel rider, 649 of Great Pyramid of Cheops, 38, 709 of helicopter, 735 of hot-air balloon, 552 of Lincoln's caricature on Mt. Rushmore, 552 of mountain, 704-705, 708 of Mt. Everest, 29 oil tank, 38 of One World Trade Center, 553 of statue on a building, 549 of tower, 552, 553 of tree, 708 of Washington Monument, 552 of Willis Tower, 698 from home, 228 from Honolulu to Melbourne, Australia, 634 of hot-air balloon to airport, 736 from intersection, 156 from intersection, 271 kayaking, 659 length of guy wire, 552, 553, 716 of lake, 617 of ski lift, 707

limiting magnitude of telescope, 512

to the Moon, 708 nautical miles, 529

to plateau, 552

pool depth, 253 range of airplane, 143

across a pond, 551

reach of ladder, 552

of rotating beacon, 601

pendulum swings, 986, 990

between runners, 708 at sea, 709 of search and rescue, 146 to shore, 552, 618, 709 between skyscrapers, 698 sound to measure, 118-119 stopping, 218, 311, 433 of storm, 146 to tower, 709 traveled by wheel, 37 between two moving vehicles, 156 toward intersection, 271 between two objects, 552 between two planes, 269 visibility of Gibb's Hill Lighthouse beam, 38, 695-696, 699 visual, 38 walking, 228 width of gorge, 551 of Mississippi River, 698 of river, 548, 617

Economics

Consumer Price Index (CPI), 490 demand equations, 412 inflation, 489 IS-LM model in, 880 marginal propensity to consume, 991 multiplier, 991 national debt, 240 participation rate, 218 per capita federal debt, 489 poverty rates, 352 poverty threshold, 157 relative income of child, 923 unemployment, 1035

Education

age distribution of community college, college costs, 489, 990 college tuition and fees, 513, 922 computing grades, 129 degrees awarded, 1011 doctorates, 1032 faculty composition, 1033 fraternity purchase, 103 funding a college education, 513 GPA and work relationship, 103 grades, 91 learning curve, 450, 463 maximum level achieved, 962 median earnings and level of, 103 multiple-choice test, 1022 spring break, 955 student loan interest on, 922 true/false test, 1021 video games and grade-point average, 297

Electricity, 91

alternating current (ac), 618, 670

alternating current (ac) circuits, 591, 610 alternating current (ac) generators, 592 charging a capacitor, 732 cost of, 249 current in RC circuit, 450 current in RL circuit, 450, 463 impedance, 112 Kirchhoff's Rules, 881, 895 Ohm's law, 126 parallel circuits, 112 resistance in, 363 rates for, 129, 182 resistance, 69, 72, 196, 200, 363 voltage foreign, 29 U.S., 29

Electronics. See also Computers and computing

Blu-ray drive, 528 clock signal, 733 loudspeakers, 732 microphones, 167 sawtooth curve, 681, 732

Energy

expended while walking, 222-223 nuclear power plant, 832 solar, 168, 794 solar heat, 810 thermostat control, 266

Engineering

bridges Golden Gate, 315–316 parabolic arch, 326, 809–810 semielliptical arch, 819-820, 864 suspension, 318, 809 crushing load, 119 drive wheels of engine, 699 electrical, 541 Gateway Arch (St. Louis), 810 grade of mountain trail, 941 of road, 184 horsepower, 196 lean of Leaning Tower of Pisa, 708 maximum weight supportable by pine, moment of inertia, 686 piston engines, 551 product of inertia, 681 road system, 748 rods and pistons, 717 safe load for a beam, 196 searchlight, 658, 810, 864

Entertainment

tunnel clearance, 592

whispering galleries, 819

tolerance, 133

Demon Roller Coaster customer rate, 450 movie theater, 633-634 theater revenues, 881

median earnings and level of

education, 103

Environment mortgages, 489 Geography fees, 252 endangered species, 449 area of Bermuda Triangle, 722 interest rates on, 489 area of lake, 722, 735 invasive species, 501 payments, 192, 195, 199 lake pollution control laws, 972 inclination of mountain trail, 695, 735 second, 489 oil leakage, 421 price appreciation of homes, 488 Geology prices of fast food, 881 Exercise, 129 earthquakes, 464 refunds, 880 elliptical trainer, 820 geysers, 980 revenue equation, 195 heartbeats during, 283-284 revenue maximization, 311, 313-314, Geometry 317-318 Finance, 91. See also Investment(s) angle between two lines, 671 rich man's promise, 991 balancing a checkbook, 29 balloon volume, 421 salary options, 992 bank balance comparison, 489 box volume, 795 sales commission, 128 bills in wallet, 1035 circle saving clothes shopping, 961 area of, 141, 191, 722 for a car, 488 college costs, 489, 990 center of, 190, 191 for a home, 990 computer system purchase, 488 circumference of, 28, 141, 191 savings accounts interest, 488 consumer expenditures annually by age, diameter, 542 selling price of a home, 201 316-317 equation of, 906 sewer bills, 129 inscribed in square, 270 sinking fund, 990 of car, 91, 182 length of chord of, 717 taxes, 289 of car rental, 252 radius of, 92, 191, 939 competitive balance, 289 of electricity, 249 collinear points, 906 federal income, 252, 422, 434 of fast food, 880 cone volume, 196, 422 gas guzzler, 811 of land, 735 cube truck rentals, 241 minimizing, 326, 377 length of edge of, 400 used-car purchase, 488 of natural gas, 182, 252 surface area of, 29 volume of, 29 of pizza, 92 Food and nutrition of printing, 350-351 cvlinder animal, 956 of towing car, 288 inscribing in cone, 271 calories, 92 of transatlantic travel, 218, 226 inscribing in sphere, 271 candy, 296 volume of, 196, 422 of triangular lot, 722 color mix of candy, 1035 cost equation, 195 Descartes' method of equal roots, 940 cooler contents, 1036 cost function, 290 dodecagon, 671, 722 cooling time of pizza, 499 cost minimization, 311 equation of line, 906 fast food, 880, 881 credit cards ladder angle, 736 fat content, 129 balance on, 932 octagon, 680 Girl Scout cookies, 1032 Pascal figures, 1003 debt, 972 hospital diet, 881, 894 interest on, 488 polygon ice cream, 955 payment, 253, 972 area of, 906 number of possible meals, 1011-1012 depreciation, 449 diagonals of, 104 soda and hot dogs buying of car, 464, 480, 516 Pythagorean Theorem, 102 combinations, 290 discounts, 422 quadrilateral area, 722, 736 sodium content, 129 rectangle division of money, 88, 91 warming time of beer stein, 500 effective rate of interest, 485 area of, 28, 217, 268–269, 276 dimensions of, 92, 102, 146, 939 electricity rates, 182 Forensic science financial planning, 136-137, 880, inscribed in circle, 270 blood spatter analysis, 541 891-892, 895 inscribed in ellipse, 820 gender of remains, 716 inscribed in semicircle, 270, 682 foreign exchange, 422 tibia length and height relationship, 465 perimeter of. 28 fraternity purchase, 103 funding a college education, 513 semicircle inscribed in, 271 Forestry future value of money, 352 semicircle area, 722, 736 gross salary, 217 wood product classification, 498 sphere income surface area of, 28 Games discretionary, 103 volume of, 28 inheritance, 146 coin toss, 1025 square life cycle hypothesis, 319 die rolling, 1025, 1026-1027, 1036 area of, 37, 141 loans, 141 grains of wheat on a chess board, 991 diagonals of, 156, 157 car, 972 perimeter of, 141 lottery, 1036-1037 interest on, 81, 136, 146, 147-148, 922 shading, 991 Gardens and gardening. See also repayment of, 488 surface area Landscaping student, 146, 922 of balloon, 421

border around, 103

enclosure for, 142

of cube, 29

of sphere, 28

tetrahedron, volume of, 906 triangle area of, 28, 721–722, 723, 736–737, 906 circumscribing, 710 equilateral, 28, 156, 157 inscribed in circle, 271 isosceles, 217, 542, 736, 939 Koch's snowflake, 991 medians of, 156 Pascal's, 972 perfect, 723 perimeter of, 28 right, 551, 697 sides of, 737 wire into geometric shapes, 270-271

Government

federal debt, 240 per capita, 489 federal income tax, 218, 252, 422, 434 federal tax withholding, 129 first-class mail, 253

Health. See also Exercise; Medicine

ACL recovery, 564 age versus total cholesterol, 508 blood pressure, 592, 649 expenditures on, 218 ideal body weight, 433 life cycle hypothesis, 319 life expectancy, 128

Home improvement. See also Construction

painting a house, 881

Housing

apartment rental, 319 price appreciation of homes, 488

Investment(s), 88, 91, 141, 146

annuity, 987-988, 990 in bonds, 956 Treasuries, 895, 946, 948, 950 zero-coupon, 486, 489 in CDs, 485, 956 compound interest on, 481–482, 483, 484, 485, 488-489, 514 diversified, 881 dividing, 254 doubling of, 486, 489 effective rate of interest, 485 finance charges, 488 in fixed-income securities, 489, 956 401(k), 990, 1005 growth rate for, 488–489 IRA, 489, 987–988, 990 mutual fund growth over time, 502-503 return on, 488, 955, 956 savings account, 481–482 in stock analyzing, 329 appreciation, 488

beta, 280, 329

NASDAO stocks, 1021 NYSE stocks, 1021 portfolios of, 1014 price of, 991 time to reach goal, 488, 490 tripling of, 487, 489

Landscaping. See also Gardens and gardening

boulder movement, 787 height of tree, 708 pond enclosure, 326 project completion time, 143 rectangular pond border, 326 removing stump, 786–787 tree planting, 895 watering lawn, 528

Law and law enforcement

motor vehicle thefts, 1032 violent crimes, 218

Leisure and recreation

amusement park ride, 528 cable TV, 271 community skating rink, 277 Ferris wheel, 190, 528, 592, 649, 710, 732 roller coaster, 612 video games and grade-point average, 297

Measurement

optical methods of, 658 of rainfall, 794

Mechanics, 91. See also Physics

Medicine. See also Health

age versus total cholesterol, 508 blood pressure, 649 cancer breast, 506 pancreatic, 449 drug concentration, 240, 377 drug medication, 449, 463 healing of wounds, 449, 463 lithotripsy, 820 spreading of disease, 513–514

Meteorology

weather balloon height and atmospheric pressure, 504

Miscellaneous

banquet seating, 955 bending wire, 940 biorhythms, 593 board deflection, 848 carrying a ladder around a corner, 541, 600,649 citrus ladders, 980 coffee container, 516 cross-sectional area of beam, 218, 226 curve fitting, 880, 894, 959 diameter of wire, 29

drafting error, 156 Droste Effect, 973 lamp shadow, 833 land dimensions, 708 Mandelbrot sets, 772 motor, 29 paper creases, 996 pet ownership, 1032 surface area of balloon, 421 volume of balloon, 421 wire enclosure area, 270-271

Mixtures. See also Chemistry

blending coffees, 137-138, 141, 147, 948, 960 blending teas, 141 cement, 143 mixed nuts, 141, 879, 949, 960 mixing candy, 141 solutions, 880 water and antifreeze, 142, 191

Motion. See also Physics

catching a train, 864 on a circle, 528 of Ferris Wheel rider, 649 of golf ball, 226 minute hand of clock, 528, 617 objects approaching intersection, 860 of pendulum, 733 revolutions of circular disk, 37 simulating, 854-855 tortoise and the hare race, 939 uniform, 138-139, 141, 860

Motor vehicles

alcohol and driving, 459, 464 angular speed of race car, 617 approaching intersection, 860 automobile production, 421, 895 average car speed, 143 brake repair with tune-up, 1035 braking load, 794, 798 crankshafts, 709 depreciation, 414 depreciation of, 464, 480, 516 with Global Positioning System (GPS), 513 loans for, 972 runaway car, 324 spin balancing tires, 529 stopping distance, 218, 311, 433 theft of, 1032 towing cost for car, 288 used-car purchase, 488 windshield wiper, 528

Music

revenues from, 266

Navigation

avoiding a tropical storm, 715 bearing, 696, 715 of aircraft, 698 of ship, 698, 735

charting a course, 785 commercial, 708 compass heading, 785 crossing a river, 785 error in correcting, 713-714, 735 time lost due to, 708 rescue at sea, 705-706, 708 revising a flight plan, 715

Oceanography

tides, 592, 611

Optics

angle of refraction, 650 bending light, 650 Brewster angle, 650 index of refraction, 650 intensity of light, 196 laser beam, 697 laser projection, 681 lensmaker's equation, 72 light obliterated through glass, 449 mirrors, 833, 973 reflecting telescope, 810

Pediatrics

height vs. head circumference, 433

Pharmacv

vitamin intake, 880, 895

Photography

camera distance, 552 camera lens field width, 524, 528, 564

Physics, 91

angle of elevation of Sun, 697 angle of inclination, 794 bouncing balls, 1005 braking load, 794 damped motion, 735–736 diameter of atom, 29 Doppler effect, 378 effect of elevation on weight, 226 escape velocity, 848 falling objects, 195 force, 141, 785 of attraction between two bodies, 195 frictional, 698 to hold a wagon on a hill, 791-792 muscle, 786 resultant, 785 of wind on a window, 194, 196 gravity, 363, 386 on Earth, 217, 434 on Jupiter, 218 harmonic motion, 726 heat loss, 193, 199 heat transfer, 649 Hooke's Law, 290 horsepower, 196 inclination of mountain trail, 695 inclined ramp, 786

intensity of light, 146, 196 kinetic energy, 141, 196 maximum weight supportable by pine, 193 missile trajectory, 329 moment of inertia, 686 motion of object, 726-727 Newton's law, 195 Ohm's law, 126 pendulum motion, 119, 528, 733, 986 period, 266, 434 simple pendulum, 195 pressure, 141, 196 product of inertia, 681 projectile motion, 103, 267, 307, 310-311, 551, 564, 649, 676, 681, 686, 780, 853-854, 859-861, 864 artillery, 324, 640 distance traveled, 565 hit object, 860 thrown object, 859 safe load for a beam, 196

simple harmonic motion, 735 simulating motion, 854-855 sound to measure distance, 118-119 speed of sound, 133 static equilibrium, 782-783, 786, 787, 798 static friction, 786 stress of materials, 196 stretching a spring, 195 tension, 782-783, 786, 798, 997 thrown object, 146, 780 ball, 319, 324 truck pulls, 786 uniform motion, 141, 143, 271, 860, 864 velocity down inclined planes, 80 vertically propelled object, 324 vibrating string, 195 wavelength of visible light, 29 weight, 196, 199 of a boat, 785 of a car, 785

Play

work, 141

swinging, 737 wagon pulling, 785, 792–793

Plumbing

water leak, 848

of a piano, 782

Population. See also Demographics

bacteria, 451, 499, 506 decline in, 499 E-coli growth, 240, 282 of endangered species, 500-501 of fruit fly, 497 as function of age, 218 growth in, 499, 501 insect, 363, 499, 501 predator, 578 of trout, 972 of United States, 479, 507, 1007 of world, 479, 507-508, 513, 963

Probability

of ball not being chosen, 377 of birthday shared by people in a room, checkout lines, 1032 classroom composition, 1032 exponential, 445, 449, 463 household annual income, 1032 of finding ideal mate, 464 Poisson, 449-450 "Price is Right" games, 1032 standard normal density function, 267 of winning a lottery, 1033

Psychometrics

IQ tests, 129

Pvrotechnics

fireworks display, 832

Rate. See also Speed

of car, 528 catching a bus, 859 catching a train, 859 current of stream, 880 of emptying fuel tanks, 146 oil tankers, 143 a pool, 143 of filling a conical tank, 272 a tub, 143 to keep up with the Sun, 529 revolutions per minute of bicycle wheels, 528, 530 of pulleys, 529 speed average, 143 of current, 141 of cyclist, 143 of motorboat, 141 of moving walkways, 141-142 of plane, 143 of sound, 133 of water use, 267

Real estate

commission, 128 cost of land, 735 cost of triangular lot, 722 housing prices, 411 mortgage loans, 489

Recreation

bungee jumping, 386 Demon Roller Coaster customer rate, 450 gambling, 1032

Security

security cameras, 698

Seismology

calibrating instruments, 864

Sequences. See also Combinatorics

ceramic tile floor design, 978 Drury Lane Theater, 979 football stadium seating, 979 seats in amphitheater, 979

Speed

of aircraft, 785 angular, 528, 617 of current, 529, 960 as function of time, 228, 271 linear, 526 on Earth, 528, 529 of Moon, 529 revolutions per minute of pulley, 529 of rotation of lighthouse beacons, 617 of swimmer, 798 of truck, 697 of wheel pulling cable cars, 529 wind, 880 of wind turbine, 528

Sports

baseball, 859-860, 1022, 1035 diamond, 156 dimensions of home plate, 722 field, 716, 717 Little League, 156, 530 on-base percentage, 291–292 World Series, 1022 basketball, 1022 free throws, 225-226, 699 granny shots, 225 biathlon, 143 bungee jumping, 386 calculating pool shots, 553 distance between runners, 708 exacta betting, 1035 football, 142, 820 angle of pursuit, 541 defensive squad, 1022 field design, 103 seating revenue, 991 golf, 226, 508, 853-854, 860 distance to the green, 715 sand bunkers, 640

hammer throw, 619 Olympic heroes, 143 races, 142, 146, 937, 939 relay runners, 1035 soccer, 716 swimming, 736, 798 tennis, 142, 353, 378

Statistics. See Probability

Surveys

of appliance purchases, 1013 data analysis, 1010, 1013 stock portfolios, 1014 of summer session attendance, 1013 of TV sets in a house, 1032

Temperature

of air parcel, 980 body, 29, 133 conversion of, 290, 422, 434 cooling time of pizza, 499 cricket chirp rate and, 319 Fahrenheit from Celsius conversion, 87 measuring, 183 after midnight, 352 monthly, 592, 610-611, 618 relationship between scales, 266 shelf life and, 241 sinusoidal function from, 606-607 of skillet, 513 warming time of beer stein, 500 wind chill factor, 513

Time

for beer stein to warm, 500 for block to slide down inclined plane, 551 Ferris Wheel rider height as function of, to go from an island to a town, 272 hours of daylight, 413, 517, 592, 608–609, 612, 620, 633 for pizza to cool, 499 for rescue at sea, 146 of sunrise, 529, 633 of trip, 541, 553

Transportation

deicing salt, 640 Niagara Falls Incline Railway, 698

Travel. See also Air travel; Navigation

bearing, 735 drivers stopped by the police, 515 driving to school, 196 parking at O'Hare International Airport, 251 sailing, 763

Volume

of gasoline in tank, 80 of ice in skating rink, 277 of water in cone, 272

Weapons


artillery, 324, 640 cannons, 329

Weather

atmospheric pressure, 449, 463 avoiding a tropical storm, 715 cooling air, 980 hurricanes, 297, 352, 610 lightning and thunder, 146 lightning strikes, 829–830, 832 probability of rain, 1028 rainfall measurement, 794 relative humidity, 450 tornadoes, 296 wind chill, 253, 513

Work, 792-793

computing, 792-793, 794, 798 constant rate jobs, 960 GPA and, 103 pulling a wagon, 792–793 ramp angle, 794 wheelbarrow push, 785 working together, 140, 142, 146



Review



A Look Ahead Đ

Chapter R, as the title states, contains review material. Your instructor may choose to cover all or part of it as a regular chapter at the beginning of your course or later as a just-in-time review when the content is required. Regardless, when information in this chapter is needed, a specific reference to this chapter will be made so you can review.

Outline

- R.1 Real Numbers
- R.2 Algebra Essentials
- **R.3** Geometry Essentials
- **R.4** Polynomials
- **R.5** Factoring Polynomials
- **R.6** Synthetic Division
- **R.7** Rational Expressions
- **R.8** *n*th Roots; Rational Exponents

R.1 Real Numbers

PREPARING FOR THIS TEXT Before getting started, read "To the Student" at the front of this text.

- **OBJECTIVES 1** Work with Sets (p. 2)
 - 2 Classify Numbers (p. 4)
 - **3** Evaluate Numerical Expressions (p. 8)
 - 4 Work with Properties of Real Numbers (p. 9)

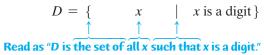
1 Work with Sets

A set is a well-defined collection of distinct objects. The objects of a set are called its **elements.** By well-defined, we mean that there is a rule that enables us to determine whether a given object is an element of the set. If a set has no elements, it is called the **empty set**, or **null set**, and is denoted by the symbol \emptyset .

For example, the set of **digits** consists of the collection of numbers 0, 1, 2, 3, 4, 5, 6, 7, 8, and 9. If we use the symbol D to denote the set of digits, then we can write

$$D = \{0, 1, 2, 3, 4, 5, 6, 7, 8, 9\}$$

In this notation, the braces { } are used to enclose the objects, or **elements**, in the set. This method of denoting a set is called the **roster method**. A second way to denote a set is to use **set-builder notation**, where the set D of digits is written as



EXAMPLE 1 Using Set-builder Notation and the Roster Method

- (a) $E = \{x | x \text{ is an even digit}\} = \{0, 2, 4, 6, 8\}$
- (b) $O = \{x | x \text{ is an odd digit}\} = \{1, 3, 5, 7, 9\}$

Because the elements of a set are distinct, we never repeat elements. For example, we would never write $\{1, 2, 3, 2\}$; the correct listing is $\{1, 2, 3\}$. Because a set is a collection, the order in which the elements are listed is immaterial. $\{1, 2, 3\}, \{1, 3, 2\}, \{2, 1, 3\},$ and so on, all represent the same set.

If every element of a set A is also an element of a set B, then A is a subset of B, which is denoted $A \subseteq B$. If two sets A and B have the same elements, then A equals B, which is denoted A = B.

For example, $\{1, 2, 3\} \subseteq \{1, 2, 3, 4, 5\}$ and $\{1, 2, 3\} = \{2, 3, 1\}$.

DEFINITION Intersection and Union of Two Sets

If A and B are sets, the **intersection** of A with B, denoted $A \cap B$, is the set consisting of elements that belong to both A and B. The **union** of A with B, denoted $A \cup B$, is the set consisting of elements that belong to either A or B, or both.

EXAMPLE 2 Finding the Intersection and Union of Sets

Let $A = \{1, 3, 5, 8\}, B = \{3, 5, 7\}, \text{ and } C = \{2, 4, 6, 8\}.$ Find:

- (a) $A \cap B$ (b) $A \cup B$ (c) $B \cap (A \cup C)$

Solution

- (a) $A \cap B = \{1, 3, 5, 8\} \cap \{3, 5, 7\} = \{3, 5\}$
- (b) $A \cup B = \{1, 3, 5, 8\} \cup \{3, 5, 7\} = \{1, 3, 5, 7, 8\}$
- (c) $B \cap (A \cup C) = \{3, 5, 7\} \cap [\{1, 3, 5, 8\} \cup \{2, 4, 6, 8\}]$ $= \{3,5,7\} \cap \{1,2,3,4,5,6,8\} = \{3,5\}$

Now Work PROBLEM 15

Usually, in working with sets, we designate a **universal set** U, the set consisting of all the elements that we wish to consider. Once a universal set has been designated, we can consider elements of the universal set not found in a given set.

DEFINITION Complement of a Set

If A is a set, the **complement** of A, denoted \overline{A} , is the set consisting of all the elements in the universal set that are not in A.*

EXAMPLE 3

Finding the Complement of a Set

If the universal set is $U = \{1, 2, 3, 4, 5, 6, 7, 8, 9\}$ and if $A = \{1, 3, 5, 7, 9\}$, then $\overline{A} = \{2, 4, 6, 8\}$ then $\overline{A} = \{2, 4, 6, 8\}.$

It follows from the definition of complement that $A \cup \overline{A} = U$ and $A \cap \overline{A} = \emptyset$. Do you see why?

Now Work PROBLEM 19

It is often helpful to draw pictures of sets. Such pictures, called **Venn diagrams**, represent sets as circles enclosed in a rectangle, which represents the universal set. Such diagrams often help us to visualize various relationships among sets. See Figure 1.

If we know that $A \subseteq B$, we might use the Venn diagram in Figure 2(a). If we know that A and B have no elements in common—that is, if $A \cap B = \emptyset$ —we might use the Venn diagram in Figure 2(b). The sets A and B in Figure 2(b) are said to be disjoint.

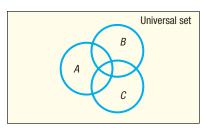
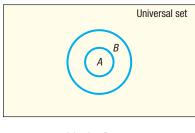
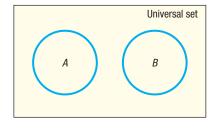


Figure 1 Venn diagram



(a) $A \subseteq B$ subset



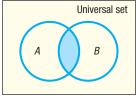
(b) $A \cap B = \emptyset$ disjoint sets

Universal set

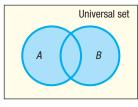
complement

Ā

Figures 3(a), 3(b), and 3(c) use Venn diagrams to illustrate intersection, union, and complement, respectively.



(a) $A \cap B$



(b) $A \cup B$ (c) \bar{A}

union *Some texts use the notation A' or A^c for the complement of A.

Figure 2

Figure 3

2 Classify Numbers

It is helpful to classify the various kinds of numbers that we deal with as sets. The **counting numbers**, or **natural numbers**, are the numbers in the set $\{1, 2, 3, 4, \dots\}$. (The three dots, called an **ellipsis**, indicate that the pattern continues indefinitely.) As their name implies, these numbers are often used to count things. For example, there are 26 letters in our alphabet; there are 100 cents in a dollar. The **whole numbers** are the numbers in the set $\{0, 1, 2, 3, \dots\}$ —that is, the counting numbers together with 0. The set of counting numbers is a subset of the set of whole numbers.

DEFINITION Integers

The **integers** are the set of numbers $\{\ldots, -3, -2, -1, 0, 1, 2, 3, \ldots\}$.

These numbers are useful in many situations. For example, if your checking account has \$10 in it and you write a check for \$15, you can represent the current balance as -\$5.

Each time we expand a number system, such as from the whole numbers to the integers, we do so in order to be able to handle new, and usually more complicated, problems. The integers enable us to solve problems requiring both positive and negative counting numbers, such as profit/loss, height above/below sea level, temperature above/below $0^{\circ}F$, and so on.

But integers alone are not sufficient for *all* problems. For example, they do not answer the question "What part of a dollar is 38 cents?" To answer such a question, we enlarge our number system to include *rational numbers*. For example, $\frac{38}{100}$ answers the question "What part of a dollar is 38 cents?"

DEFINITION Rational Number

A **rational number** is a number that can be expressed as a quotient $\frac{a}{b}$ of two integers. The integer a is called the **numerator**, and the integer b, which cannot be 0, is called the **denominator**. The rational numbers are the numbers in the set $\left\{x \middle| x = \frac{a}{b}$, where a, b are integers and $b \neq 0\right\}$.

Examples of rational numbers are $\frac{3}{4}$, $\frac{5}{2}$, $\frac{0}{4}$, $-\frac{2}{3}$, and $\frac{100}{3}$. Since $\frac{a}{1} = a$ for any integer a, it follows that the set of integers is a subset of the set of rational numbers.

Rational numbers may be represented as **decimals**. For example, the rational numbers $\frac{3}{4}$, $\frac{5}{2}$, $-\frac{2}{3}$, and $\frac{7}{66}$ may be represented as decimals by merely carrying out the indicated division:

$$\frac{3}{4} = 0.75$$
 $\frac{5}{2} = 2.5$ $-\frac{2}{3} = -0.666... = -0.\overline{6}$ $\frac{7}{66} = 0.1060606... = 0.1\overline{06}$

Notice that the decimal representations of $\frac{3}{4}$ and $\frac{5}{2}$ terminate, or end. The decimal representations of $-\frac{2}{3}$ and $\frac{7}{66}$ do not terminate, but they do exhibit a pattern of repetition. For $-\frac{2}{3}$, the 6 repeats indefinitely, as indicated by the bar over the 6; for $\frac{7}{66}$, the block 06 repeats indefinitely, as indicated by the bar over the 06. It can be shown that every rational number may be represented by a decimal that either terminates or is nonterminating with a repeating block of digits, and vice versa.

On the other hand, some decimals do not fit into either of these categories. Such decimals represent **irrational numbers**. Every irrational number may be represented by a decimal that neither repeats nor terminates. In other words, irrational numbers cannot be written in the form $\frac{a}{b}$, where a, b are integers and $b \neq 0$.

Irrational numbers occur naturally. For example, consider the isosceles right triangle whose legs are each of length 1. See Figure 4. The length of the hypotenuse is $\sqrt{2}$, an irrational number.

Also, the number that equals the ratio of the circumference C to the diameter d of any circle, denoted by the symbol π (the Greek letter pi), is an irrational number. See Figure 5.



Figure 4



Figure 5 $\pi = \frac{C}{d}$

DEFINITION Real Numbers

The set of **real numbers** is the union of the set of rational numbers with the set of irrational numbers.

Figure 6 shows the relationship of various types of numbers.*

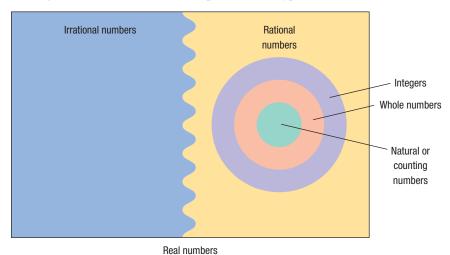


Figure 6

EXAMPLE 4

Classifying the Numbers in a Set

List the numbers in the set

 $\left\{-3, \frac{4}{3}, 0.12, \sqrt{2}, \pi, 10, 2.151515... \text{ (where the block 15 repeats)}\right\}$

that are

- (a) Natural numbers
- (b) Integers
- (c) Rational numbers

- (d) Irrational numbers
- (e) Real numbers

Solution

- (a) 10 is the only natural number.
- (b) -3 and 10 are integers.
- (c) $-3, 10, \frac{4}{3}, 0.12, \text{ and } 2.151515...$ are rational numbers.
- (d) $\sqrt{2}$ and π are irrational numbers.
- (e) All the numbers listed are real numbers.

Now Work PROBLEM 25

Approximations

Every decimal may be represented by a real number (either rational or irrational), and every real number may be represented by a decimal.

In practice, the decimal representation of an irrational number is given as an approximation. For example, using the symbol \approx (read as "approximately equal to"), we can write

$$\sqrt{2} \approx 1.4142 \quad \pi \approx 3.1416$$

In approximating decimals, we either *round* or *truncate* to a given number of decimal places.* The number of places establishes the location of the *final digit* in the decimal approximation.

Truncation: Drop all of the digits that follow the specified final digit in the decimal.

Rounding: Identify the specified final digit in the decimal. If the next digit is 5 or more, add 1 to the final digit; if the next digit is 4 or less, leave the final digit as it is. Then truncate following the final digit.

EXAMPLE 5

Approximating a Decimal to Two Places

Approximate 20.98752 to two decimal places by

- (a) Truncating
- (b) Rounding

Solution

For 20.98752, the final digit is 8, since it is two decimal places from the decimal point.

- (a) To truncate, we remove all digits following the final digit 8. The truncation of 20.98752 to two decimal places is 20.98.
- (b) The digit following the final digit 8 is the digit 7. Since 7 is 5 or more, we add 1 to the final digit 8 and truncate. The rounded form of 20.98752 to two decimal places is 20.99.

EXAMPLE 6

Approximating a Decimal to Two and Four Places

Number	Rounded to Two Decimal Places	Rounded to Four Decimal Places	Truncated to Two Decimal Places	Truncated to Four Decimal Places
(a) 3.14159	3.14	3.1416	3.14	3.1415
(b) 0.056128	0.06	0.0561	0.05	0.0561
(c) 893.46125	893.46	893.4613	893.46	893.4612



Now Work PROBLEM 29

Calculators and Graphing Utilities

Calculators are incapable of displaying decimals that contain a large number of digits. For example, some calculators are capable of displaying only eight digits. When a number requires more than eight digits, the calculator either truncates or rounds.

To see how your calculator handles decimals, divide 2 by 3. How many digits do you see? Is the last digit a 6 or a 7? If it is a 6, your calculator truncates; if it is a 7, your calculator rounds.

There are different kinds of calculators. An **arithmetic** calculator can only add, subtract, multiply, and divide numbers; therefore, this type is not adequate for this course. **Scientific** calculators have all the capabilities of arithmetic calculators and also contain **function keys** labeled ln, log, sin, cos, tan, x^y , inv, and so on. As you proceed through this text, you will discover how to use many of the function keys. **Graphing** calculators have all the capabilities of scientific calculators and contain a screen on which graphs can be displayed. We use the term **graphing utilities** to refer generically to all graphing calculators and computer software graphing packages.

For those who have access to a graphing utility, we have included comments, examples, and exercises marked with a indicating that a graphing utility is required. We have also included an appendix that explains some of the capabilities of graphing utilities. The comments, examples, and exercises may be omitted without loss of continuity, if so desired.

Operations

In algebra, we use letters such as x, y, a, b, and c to represent numbers. The symbols used in algebra for the operations of addition, subtraction, multiplication, and division are $+, -, \cdot$, and /. The words used to describe the results of these operations are **sum**, **difference**, **product**, and **quotient**. Table 1 summarizes these ideas.

Table 1

Operation	n Symbol	Words
Addition	a + b	Sum: a plus b
Subtraction	on $a-b$	Difference: a minus b
Multiplicat	ion $a \cdot b$, $(a) \cdot b$, $a \cdot (b)$, ab , $(a)b$, $a(b)$, (a)	
Division	a/b or $\frac{a}{b}$	Quotient: a divided by b

In algebra, we generally avoid using the multiplication sign \times and the division sign \div so familiar in arithmetic. Notice also that when two expressions are placed next to each other without an operation symbol, as in ab, or in parentheses, as in (a) (b), it is understood that the expressions, called **factors**, are to be multiplied.

We also prefer not to use mixed numbers in algebra. When mixed numbers are used, addition is understood; for example, $2\frac{3}{4}$ means $2+\frac{3}{4}$. In algebra, use of a mixed number may be confusing because the absence of an operation symbol between two terms is generally taken to mean multiplication. The expression $2\frac{3}{4}$ is therefore written instead as 2.75 or as $\frac{11}{4}$.

The symbol =, called an **equal sign** and read as "equals" or "is," is used to express the idea that the number or expression on the left of the equal sign is equivalent to the number or expression on the right.

EXAMPLE 7

Writing Statements Using Symbols

- (a) The sum of 2 and 7 equals 9. In symbols, this statement is written as 2 + 7 = 9.
- (b) The product of 3 and 5 is 15. In symbols, this statement is written as $3 \cdot 5 = 15$.

3 Evaluate Numerical Expressions

Consider the expression $2 + 3 \cdot 6$. It is not clear whether we should add 2 and 3 to get 5, and then multiply by 6 to get 30; or first multiply 3 and 6 to get 18, and then add 2 to get 20. To avoid this ambiguity, we have the following agreement.

In Words

Multiply first, then add.

We agree that whenever the two operations of addition and multiplication separate three numbers, the multiplication operation is always performed first, followed by the addition operation.

For $2 + 3 \cdot 6$, then, we have

$$2 + 3 \cdot 6 = 2 + 18 = 20$$

EXAMPLE 8 Finding the Value of an Expression

Evaluate each expression.

(a)
$$3 + 4.5$$

(b)
$$8 \cdot 2 + 1$$

(b)
$$8 \cdot 2 + 1$$
 (c) $2 + 2 \cdot 2$

Solution

(a)
$$3 + 4 \cdot 5 = 3 + 20 = 23$$
 (b) $8 \cdot 2 + 1 = 16 + 1 = 17$

(b)
$$8 \cdot 2 + 1 = 16 + 1 = 17$$

Multiply first.

(c)
$$2 + 2 \cdot 2 = 2 + 4 = 6$$

Now Work PROBLEM 53

When we want to indicate adding 3 and 4 and then multiplying the result by 5, we use parentheses and write $(3 + 4) \cdot 5$. Whenever parentheses appear in an expression, it means "perform the operations within the parentheses first!"

EXAMPLE 9 Finding the Value of an Expression

(a)
$$(5+3) \cdot 4 = 8 \cdot 4 = 32$$

(b)
$$(4+5) \cdot (8-2) = 9 \cdot 6 = 54$$

When we divide two expressions, as in

$$\frac{2+3}{4+8}$$

it is understood that the division bar acts like parentheses; that is,

$$\frac{2+3}{4+8} = \frac{(2+3)}{(4+8)}$$

Rules for the Order of Operations

- 1. Begin with the innermost parentheses and work outward. Remember that in dividing two expressions, we treat the numerator and denominator as if they were enclosed in parentheses.
- 2. Perform multiplications and divisions, working from left to right.
- 3. Perform additions and subtractions, working from left to right.

(a)
$$8 \cdot 2 + 3$$

(b)
$$5 \cdot (3 + 4) + 2$$

(c)
$$\frac{2+5}{2+4\cdot7}$$

(d)
$$2 + [4 + 2 \cdot (10 + 6)]$$

Solution

(a)
$$8 \cdot 2 + 3 = 16 + 3 = 19$$

Multiply first.

(b)
$$5 \cdot (3 + 4) + 2 = 5 \cdot 7 + 2 = 35 + 2 = 37$$

↑
 Parentheses first Multiply before adding.

(c)
$$\frac{2+5}{2+4\cdot7} = \frac{2+5}{2+28} = \frac{7}{30}$$

(d)
$$2 + [4 + 2 \cdot (10 + 6)] = 2 + [4 + 2 \cdot (16)]$$

= $2 + [4 + 32] = 2 + [36] = 38$

Be careful if you use a calculator. For Example 10(c), you need to use parentheses. See Figure 7.* If you don't, the calculator will compute the expression

$$2 + \frac{5}{2} + 4 \cdot 7 = 2 + 2.5 + 28 = 32.5$$

giving a wrong answer.




Figure 7

Now Work PROBLEMS 59 AND 67

4 Work with Properties of Real Numbers

An equal sign is used to mean that one expression is equivalent to another. Four important properties of equality are listed next. In this list, a, b, and c represent real numbers.

- The **reflexive property** states that a number equals itself; that is, a = a.
- The symmetric property states that if a = b, then b = a.
- The **transitive property** states that if a = b and b = c, then a = c.
- The **principle of substitution** states that if a = b, then we may substitute b for a in any expression containing a.

Now, let's consider some other properties of real numbers.

EXAMPLE 11

Commutative Properties

(a)
$$3 + 5 = 8$$

$$5 + 3 = 8$$

$$3 + 5 = 5 + 3$$

(b)
$$2 \cdot 3 = 6$$

$$3 \cdot 2 = 6$$

$$2 \cdot 3 = 3 \cdot 2$$

This example illustrates the *commutative property* of real numbers, which states that the order in which addition or multiplication takes place does not affect the final result.

^{*}Notice that we converted the decimal to its fraction form. Another option, when using a TI-84 Plus C, is to use the fraction template under the MATH button to enter the expression as it appears in Example 10(c). Consult your manual to see how to enter such expressions on your calculator.